LCFF Budget Overview for Parents

Local Educational Agency (LEA) Name: Corning Union High School Dist

CDS Code: 52-71506-5231675

School Year: 2022-23 LEA contact information:

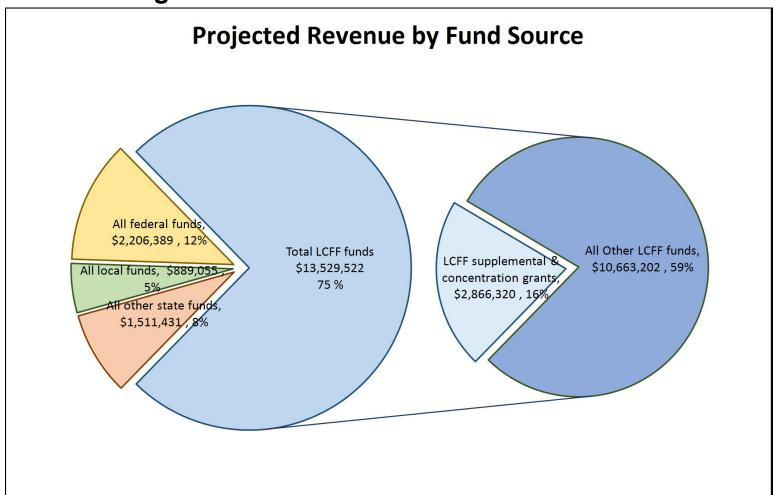
Jared Caylor Superintendent

jcaylor@corninghs.org

530-824-8000

School districts receive funding from different sources: state funds under the Local Control Funding Formula (LCFF), other state funds, local funds, and federal funds. LCFF funds include a base level of funding for all LEAs and extra funding - called "supplemental and concentration" grants - to LEAs based on the enrollment of high needs students (foster youth, English learners, and low-income students).

Budget Overview for the 2022-23 School Year



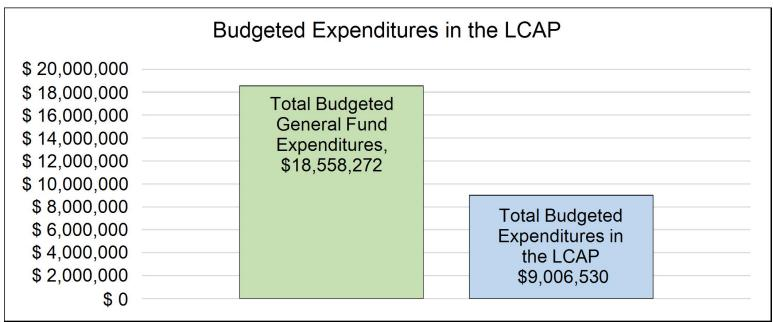
This chart shows the total general purpose revenue Corning Union High School Dist expects to receive in the coming year from all sources.

The text description for the above chart is as follows: The total revenue projected for Corning Union High School Dist is \$18,136,397, of which \$13,529,522 is Local Control Funding Formula (LCFF), \$1,511,431 is other state

funds, \$889,055 is generated bas students).	is local funds, and led on the enrollm	d \$2,206,389 is f nent of high need	ederal funds. (s students (fos	Of the \$13,529,5 ter youth, Englis	522 in LCFF Fur sh learner, and lo	nds, \$2,866,320 ow-income

LCFF Budget Overview for Parents

The LCFF gives school districts more flexibility in deciding how to use state funds. In exchange, school districts must work with parents, educators, students, and the community to develop a Local Control and Accountability Plan (LCAP) that shows how they will use these funds to serve students.



This chart provides a quick summary of how much Corning Union High School Dist plans to spend for 2022-23. It shows how much of the total is tied to planned actions and services in the LCAP.

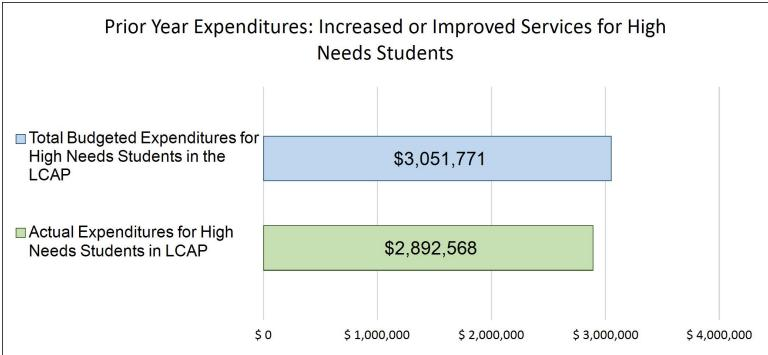
The text description of the above chart is as follows: Corning Union High School Dist plans to spend \$18,558,272 for the 2022-23 school year. Of that amount, \$9,006,530 is tied to actions/services in the LCAP and \$9,551,742 is not included in the LCAP. The budgeted expenditures that are not included in the LCAP will be used for the following:

Increased or Improved Services for High Needs Students in the LCAP for the 2022-23 School Year

In 2022-23, Corning Union High School Dist is projecting it will receive \$2,866,320 based on the enrollment of foster youth, English learner, and low-income students. Corning Union High School Dist must describe how it intends to increase or improve services for high needs students in the LCAP. Corning Union High School Dist plans to spend \$2,866,320 towards meeting this requirement, as described in the LCAP.

LCFF Budget Overview for Parents

Update on Increased or Improved Services for High Needs Students in 2021-22



This chart compares what Corning Union High School Dist budgeted last year in the LCAP for actions and services that contribute to increasing or improving services for high needs students with what Corning Union High School Dist estimates it has spent on actions and services that contribute to increasing or improving services for high needs students in the current year.

The text description of the above chart is as follows: In 2021-22, Corning Union High School Dist's LCAP budgeted \$3,051,771 for planned actions to increase or improve services for high needs students. Corning Union High School Dist actually spent \$2,892,568 for actions to increase or improve services for high needs students in 2021-22.

Supplement to the Annual Update to the 2021–22 Local Control and Accountability Plan

Local Educational Agency (LEA) Name	Contact Name and Title	Email and Phone
Corning Union High School Dist	Jared Caylor	jcaylor@corninghs.org
	Superintendent	5308248000

California's 2021–22 Budget Act, the federal American Rescue Plan Act of 2021, and other state and federal relief acts have provided local educational agencies (LEAs) with a significant increase in funding to support students, teachers, staff, and their communities in recovering from the COVID-19 pandemic and to address the impacts of distance learning on students. The following is a one-time mid-year report to the local governing board or body and educational partners related to engagement on, and implementation of, these Acts.

A description of how and when the LEA engaged, or plans to engage, its educational partners on the use of funds provided through the Budget Act of 2021 that were not included in the 2020–21 Local Control and Accountability Plan (LCAP).

Corning Union High School District has ongoing, two-way communication between the community and District. This has been primarily achieved through social media, Google surveys, Board Meetings, DELAC meetings, site council meetings, and general interactions with parents and students. As we have sought public comments in the development of our plans we've taken those comments into account. Plans have been provided on the district website and continue public comment is made available through the CUHSD Board Meetings, Site Council Meetings, DELAC meetings, etc. The district has provided translation for plans, as appropriate, to non-English speaking families via Google Translate or through other interpreter services as requested.

Following are the additional funds received that were not budgeted:

LCFF: Federal: State: Local:

A description of how the LEA used, or plans to use, the additional concentration grant add-on funding it received to increase the number of staff who provide direct services to students on school campuses with an enrollment of students who are low-income, English learners, and/or foster youth that is greater than 55 percent.

The Corning Union High School District received an additional \$287,784 in concentration grant funds to add and/or retain staff to address the learning needs of unduplicated students. Throughout the pandemic, CUHSD has been working to support our EL students with a new EL Coach position. This position was originally funded through federal grants funds, but will be maintained using supplemental LCFF funding.

A description of how and when the LEA engaged its educational partners on the use of one-time federal funds received that are intended to support recovery from the COVID-19 pandemic and the impacts of distance learning on pupils.

The Corning Union High School District received the following one-time funds through the federal government to help us respond to the COVID-19 pandemic and the effects of distance learning on our students:

GEER I and II: \$93,576 ESSER II: \$1,363,047

ESSER III SEA: \$2,770,417 ESSER III Plan: \$229,330

Educator Effectiveness: \$293,109

Corning Union High School District has ongoing, two-way communication between the community and District has been ongoing. This has been primarily achieved through social media, Google surveys, Board Meetings, DELAC meetings, site council meetings, and general interactions with parents and students. As we have sought public comments in the development of our plans we've those comments into account. Plans have been provided on the district website and continue public comment is made available through the CUHSD Board Meetings, Site Council Meetings, DELAC meetings, etc. The district has provided translation for plans, as appropriate, to non-English speaking families via Google Translate or through other interpreter services as requested. The strategies identified for addressing these federal funds address the mitigate of the risk of COVID-19 spread within our schools. These strategies are revised as needed based upon COVID cases within our schools and community and any new research/evidence that becomes available.

A description of how the LEA is implementing the federal American Rescue Plan Act and federal Elementary and Secondary School Emergency Relief expenditure plan, and the successes and challenges experienced during implementation.

The Corning Union High School District received \$2,770,417 to address our ESSER III Expenditure Plan. This plan was submitted to the Tehama County Department of Education for review and to the California Department of Education who approved the plan.

As of February, 2022, we have had success in implementing our ESSER plan by: Facility enhancements have allowed us to spread students out for safety and minimizing exposure to COVID-19. We have also been able to upgrade technology resources for both students and staff allowing greater access to online and instructional resources which has also allowed for staff to provide more flexibility in addressing students needs as students are on campus or at home due to quarantining and illness. We have also been able to add more social and emotional supports.

As of February, 2022, we have experienced challenges in implementing the ESSER plan by: The high number of COVID infections has continued to challenge our staff and students in maintaining a consistent implementation of curriculum. Extra curricular activities have also been a challenge not only due to the number of students who are out ill but also in maintaining social distancing requirements. Many resources have been strained due to the stresses of keeping staff positions filled and addressing the needs of students related to the COVID-19 pandemic.

A description of how the LEA is using its fiscal resources received for the 2021–22 school year in a manner that is consistent with the applicable plans and is aligned with the LEA's 2021–22 LCAP and Annual Update.

The 2021-2022 school year has been a year of many plans, and our district has worked diligently to ensure that all plans are aligned and all funds can be maximized to support student outcomes. As noted throughout this document, our district has received one-time state and federal funds that are geared toward keeping our school safely open while preventing the spread of COVID-19 and accelerating student learning recovery.

To that end, we have worked to align our fiscal resources to our 2021-22 LCAP in the following plans in these ways:

SAFE RETURN TO IN-PERSON INSTRUCTION AND CONTINUITY OF SERVICES PLAN: In order to maintain and enhance our goal of a safe school this plan has provided strategies for teaching staff and students good personal hygiene practices as well as providing additional hygiene equipment. Custodial staff have intensified cleaning and ventilation practices. Clear practices ad procedures have also been developed to address illness detection and prevention that has included the use of face coverings. We have also prioritized the social and emotional needs of our students by providing mental health supports, providing extracurricular activities that enhance the educational experiences of our students, and supporting the continued implementation of quality instruction.

ESSER III EXPENDITURE PLAN [LINK]: Through this plan we have addressed safety through upgrading and enhancing outdoor learning spaces, and improving HVAC systems. Academic goals have been enhanced by adding supports for our special education students with semi-

annual and quarterly check-ins. Professional development opportunities for our staff have been conducted monthly and we have upgraded many of the technology resources available to both staff and students allowing better accessibility to distance learning opportunities and inschool opportunities.

Instructions for the Supplement to the Annual Update for the 2021–22 Local Control and Accountability Plan Year

For additional questions or technical assistance related to the completion of the Supplement to the Annual Update to the 2021–22 Local Control and Accountability Plan (LCAP), please contact the local county office of education (COE), or the California Department of Education's (CDE's) Local Agency Systems Support Office, by phone at 916-319-0809 or by email at Lcff@cde.ca.gov.

Introduction

California's 2021–22 Budget Act, the federal American Rescue Plan Act of 2021, and other state and federal relief acts have provided local educational agencies (LEAs) with a significant increase in funding to support students, teachers, staff, and their communities in recovering from the COVID-19 pandemic and to address the impacts of distance learning on students. Section 124(e) of Assembly Bill 130 requires LEAs to present an update on the Annual Update to the 2021–22 LCAP and Budget Overview for Parents on or before February 28, 2022, at a regularly scheduled meeting of the governing board or body of the LEA. At this meeting, the LEA must include all of the following:

- The Supplement to the Annual Update for the 2021–22 LCAP (2021–22 Supplement);
- All available mid-year outcome data related to metrics identified in the 2021–22 LCAP; and
- Mid-year expenditure and implementation data on all actions identified in the 2021–22 LCAP.

When reporting available mid-year outcome, expenditure, and implementation data, LEAs have flexibility to provide this information as best suits the local context, provided that it is succinct and contains a level of detail that is meaningful and accessible for the LEA's educational partners.

The 2021–22 Supplement is considered part of the 2022–23 LCAP for the purposes of adoption, review, and approval, and must be included with the LCAP as follows:

- The 2022–23 Budget Overview for Parents
- The 2021–22 Supplement
- The 2022–23 LCAP
- The Action Tables for the 2022–23 LCAP

• The Instructions for the LCAP Template

As such, the 2021–22 Supplement will be submitted for review and approval as part of the LEA's 2022–23 LCAP.

Instructions

Respond to the following prompts, as required. In responding to these prompts, LEAs must, to the greatest extent practicable, provide succinct responses that contain a level of detail that will be meaningful and accessible for the LEA's educational partners and the broader public and must, to the greatest extent practicable, use language that is understandable and accessible to parents.

In responding to these prompts, the LEA has flexibility to reference information provided in other planning documents. An LEA that chooses to reference information provided in other planning documents must identify the plan(s) being referenced, where the plan(s) are located (such as a link to a web page), and where in the plan the information being referenced may be found.

Prompt 1: "A description of how and when the LEA engaged, or plans to engage, its educational partners on the use of funds provided through the Budget Act of 2021 that were not included in the 2020–21 Local Control and Accountability Plan (LCAP)."

In general, LEAs have flexibility in deciding what funds are included in the LCAP and to what extent those funds are included. If the LEA received funding through the Budget Act of 2021 that it would have typically included within its LCAP, identify the funds provided in the Budget Act of 2021 that were not included in the LCAP and provide a description of how the LEA has engaged its educational partners on the use of funds. If an LEA included the applicable funds in its adopted 2021–22 LCAP, provide this explanation.

Prompt 2: "A description of how LEA used, or plans to use, the concentration grant add-on funding it received to increase the number of staff who provide direct services to students on school campuses with an enrollment of students who are low-income, English learners, and/or foster youth that is greater than 55 percent."

If LEA does not receive a concentration grant or the concentration grant add-on, provide this explanation.

Describe how the LEA is using, or plans to use, the concentration grant add-on funds received consistent with California *Education Code* Section 42238.02, as amended, to increase the number of certificated staff, classified staff, or both, including custodial staff, who provide direct services to students on school campuses with greater than 55 percent unduplicated pupil enrollment, as compared to schools with an enrollment of unduplicated students that is equal to or less than 55 percent.

In the event that the additional concentration grant add-on is not sufficient to increase the number of staff providing direct services to students at a school with an enrollment of unduplicated students that is greater than 55 percent, describe how the LEA is using the funds to retain staff providing direct services to students at a school with an enrollment of unduplicated students that is greater than 55 percent.

Prompt 3: "A description of how and when the LEA engaged its educational partners on the use of one-time federal funds received that are

intended to support recovery from the COVID-19 pandemic and the impacts of distance learning on pupils."

If the LEA did not receive one-time federal funding to support recovery from the COVID-19 pandemic and the impacts of distance learning on students, provide this explanation.

Describe how and when the LEA engaged its educational partners on the use of one-time federal funds it received that are intended to support recovery from the COVID-19 pandemic and the impacts of distance learning on students. See the COVID-19 Relief Funding Summary Sheet web page (https://www.cde.ca.gov/fg/cr/relieffunds.asp) for a listing of COVID-19 relief funding and the Federal Stimulus Funding web page (https://www.cde.ca.gov/fg/cr/) for additional information on these funds. The LEA is not required to describe engagement that has taken place related to state funds.

Prompt 4: "A description of how the LEA is implementing the federal American Rescue Plan Act and federal Elementary and Secondary School Emergency Relief expenditure plan, and the successes and challenges experienced during implementation."

If an LEA does not receive ESSER III funding, provide this explanation.

Describe the LEA's implementation of its efforts to maintain the health and safety of students, educators, and other staff and ensure the continuity of services, as required by the federal American Rescue Plan Act of 2021, and its implementation of the federal Elementary and Secondary School Emergency Relief (ESSER) expenditure plan to date, including successes and challenges.

Prompt 5: "A description of how the LEA is using its fiscal resources received for the 2021–22 school year in a manner that is consistent with the applicable plans and is aligned with the LEA's 2021–22 LCAP and Annual Update."

Summarize how the LEA is using its fiscal resources received for the 2021–22 school year to implement the requirements of applicable plans in a manner that is aligned with the LEA's 2021–22 LCAP. For purposes of responding to this prompt, "applicable plans" include the Safe Return to In-Person Instruction and Continuity of Services Plan and the ESSER III Expenditure Plan.

California Department of Education November 2021

Local Control Accountability Plan

The instructions for completing the Local Control and Accountability Plan (LCAP) follow the template.

Local Educational Agency (LEA) Name	Contact Name and Title	Email and Phone
Corning Union High School Dist	Jared Caylor Superintendent	jcaylor@corninghs.org 530-824-8000

Plan Summary [2022-23]

General Information

A description of the LEA, its schools, and its students in grades transitional kindergarten–12, as applicable to the LEA.

The city of Corning is located among olive, prune, almond, and walnut orchards between the Sacramento River and Interstate 5 in rural Northern California. Agriculture is the base of the community and olive farming distinguishes Corning from its neighbors as the "Olive Capital". Our students live among the orchards and pastures, in town, or commute to school from the foothills.

The Immigration Reform Act of 1986 dynamically changed the community when many migrant families established residence within and around Corning. Now, the largest ethnic group at the school is Hispanic or Latino with the next largest group being White. We have a very small percentage of African American, Asian, and mixed ethnicity. Our Native American students make up just over one percent of our school population.

23.1% of our students are English Learners. This is significantly higher than the state average.

The majority of the students (69.7%) in the District are socioeconomically disadvantaged. This is an indicator of the level of poverty that affects many in our community.

Corning is a vibrant community with the High School at its heart. The community and students are active, energetic, and collaborative. The high level of academics, career technical education opportunities, athletic success and sportsmanship, performances in the arts, physical education, clubs and extracurricular groups, counseling and social services help students navigate the challenges of learning and growing during adolescence and into adulthood. At Corning Union High School District, students are safe and feel encouraged to develop, explore, create and learn. The teachers, counselors, administrators, custodians, aides, and staff are highly qualified and active in professional development. Academics sit foremost in importance and classes are taught with rigor and presented equitably. Our students develop in a safe environment and graduate respectful, responsible, and ready to take advantage of post-secondary education or start careers.

Reflections: Successes

A description of successes and/or progress based on a review of the California School Dashboard (Dashboard) and local data.

The 2021-22 school year marked a time when the students, community, and staff of Corning were focused on moving beyond the Covid-19 pandemic and its implications. For CUHSD, this meant all efforts, energy, and resources were devoted to serving our students and their families on campus, implementing programs and systems to support and remediate students academically impacted by school closures, and address the legitimate mental health issues facing our students as a result of state policy mandating their long term isolation. To this end, CUHSD has offered robust mainstream academics, widespread extra and co-curricular activities, tiered mental health supports with licensed therapists available on campus, creative and responsive modifications and accommodations for students with disabilities, and a robust outreach and support systems for English Learners.

Overcoming barriers related to state and federal Covid-19 policy continues to consume large amounts of staff time, and the "return to normalcy" in 2021-22 can be credited to an incredible amount of effort and resilience from our staff, which resulted in better outcomes for our students academically, socially, and emotionally.

Regarding specific data points of success related to the California School Dashboard, the lack of data available from the state makes it difficult to pinpoint successes in the traditional way they would be identified for this document. The District has purchased and will implement a new data management system that will allow us to more accurately track student progress with common local assessments rather than relying on state tests that have come at inconsistent intervals for several years.

These and other supports offered for our students, along with our commitment to offering educational options that make sense for families reflect the biggest successes for our District this year.

Reflections: Identified Need

A description of any areas that need significant improvement based on a review of Dashboard and local data, including any areas of low performance and significant performance gaps among student groups on Dashboard indicators, and any steps taken to address those areas.

As stated above, the lack of timely data from the state makes it difficult if not impossible to complete this portion of the LCAP in the traditional manner. With that said, the District, through anecdotal observation and evaluation of local data such as GPA, number of F's, and reading/math assessments, has identified the following needs moving forward.

The District must continue to expand its offerings for credit and skill remediation. Due to the pandemic, many students have fallen behind. While offering in person instruction in 2020-21 reduced the number of students that would have potentially needed credit recovery, we still

have a larger number of students who have fallen behind compared to other years. Generally speaking, all students need increased access to summer and after school programs for credit recovery. Additionally, EL students need to continue to be assessed in order to identify their level and area of learning loss. Students with disabilities will also need to individually monitored and evaluated to see if adjustments need to be made to IEP's to support new behavioral or academic challenges.

The District also needs to use local assessment data for incoming 9th graders to establish appropriate supports, specifically in Math and English. Early in the fall semester of 2022, all 9th grade students grades and achievement data needs to be reviewed and utilized to adjust supports as appropriate.

LCAP Highlights

A brief overview of the LCAP, including any key features that should be emphasized.

The highlights of the CUHSD LCAP primarily revolve around creating a school environment in which students are most likely to become ready for the college and career options they pursue after high school. Specifically, there are several items that are a focus of the staff and Board. The District continues to believe that quality instruction in every classroom is the best way to help prepare students of all skill levels. The District has maintained a focus on this for several years, and continues to invest heavily in this area through professional development, administrative observations, and teachers coaching teachers. The District has also recently invested in AVID, which allows for quality professional development for instructional, administrative, and support staff.

When students are not successful in their coursework, a variety of academic, social-emotional, and behavioral interventions are in place to help support them. This includes, among other things, math support, reading intervention, and study skills classes. These supports are part of a student's class schedule, but there are also other supports that exist outside of normal classes such as daily Academic Support Time (AST), and the STARs after school program. Additionally, the District has expanded its summer and after school credit recovery and remediation offerings for students to address learning gaps created by the pandemic.

The District continues to invest heavily in its Career Technical Education (CTE) programs. Facilities and equipment have been upgraded and staff is continuing to look for ways to expand its offerings that articulate with community colleges and apprenticeship programs. The District has also invested in increased access to technology in both academic and CTE courses.

The English Learner (EL) program in the District has recently gone through a major transition. Staff systemically evaluated what is currently being done, identified gaps, and found resources to fill gaps in the program for the various needs of EL students. This involved changes to the master schedule, staffing, and curriculum, along with a concerted effort to bring core department teachers into regular collaboration that revolves around best practices for EL students in the mainstream classroom. The District is continuing its work with a consultant and EL specialist to improve student outcomes by improving instructional strategies of all teachers and streamlining our support services for EL's, and has also allocated a full time EL Counselor and full time EL Coordinator.

Student safety continues to be a focus. The District has entered in to an agreement with the City of Corning to fund a School Resource Officer, with the cost being split evenly between the two. Students also have access to Marriage Family Therapists (MFT) on both District sites that help students address a variety of social emotional issues.

Comprehensive Support and Improvement

An LEA with a school or schools eligible for comprehensive support and improvement must respond to the following prompts.

Schools Identified

A list of the schools in the LEA that are eligible for comprehensive support and improvement.

N/A

Support for Identified Schools

A description of how the LEA has or will support its eligible schools in developing comprehensive support and improvement plans.

N/A

Monitoring and Evaluating Effectiveness

A description of how the LEA will monitor and evaluate the plan to support student and school improvement.

N/A

Engaging Educational Partners

A summary of the process used to engage educational partners and how this engagement was considered before finalizing the LCAP.

Throughout the 2021-22 school year, all District stakeholders, including certificated staff, classified staff, administration, the Board, parents, and community members, were brought together to discuss issues facing the District. This occurred via staff meetings, Board meetings, parent engagement nights such as Back to School Night, specific meetings with parents, at extra curricular activities, through social media engagement, and through Google surveys sent out.

Specific topics discussed included school operations, curriculum, instruction, assessment, college career readiness, multi-tiered Systems of Support and Interventions. Specific discussions on these topics took place at the following meetings:

Board Meeting: February 10, 2022 DELAC Meeting: March 22, 2022

School Site Council Meeting: April 28, 2022

A summary of the feedback provided by specific educational partners.

Overall, parents identified concerns consistent with those that would be anticipated in light of the past two years. Parents report that, generally speaking, students are less motivated, lack initiative, and have been negatively impacted academically, socially, and emotionally by the pandemic. Teachers and other staff echoed these sentiments, and much of the feedback provided throughout the year was that the District needed to find new ways to support students academically, socially, and emotionally. Additionally, parents regularly communicated gratitude for the full time classes and extra curricular opportunities their students had this year after so much change under pandemic guidelines. They continue to want the District to support and promote school activities for their children.

With regard to suspensions and other school climate data, parents and other stakeholders were pleased with the reduction the District has seen in its discipline numbers over the past several years. Parents reported that the academic supports provided by the District in conjunction with the social-emotional resources available were very helpful in improving student achievement in spite of the pandemic.

A description of the aspects of the LCAP that were influenced by specific input from educational partners.

The concerns from parents and teachers about students' lack of motivation and initiative prompted the staff to increase its emphasis on student support programs that will help our students be more socially and emotionally healthy. This is primarily reflected in our funding of support programs (staff and materials) for our English Learner students, students with disabilities, and socioeconomically disadvantaged students.

Goals and Actions

Goal

Goal #	Description
1	Increase the number of students who are prepared for all post secondary opportunities they choose to pursue.

An explanation of why the LEA has developed this goal.

This goal is in alignment with the District Mission and Vision and encapsulates well our overall desire for students to be able to pursue a variety of postsecondary options when they are finished in the District.

Measuring and Reporting Results

Metric	Baseline	Year 1 Outcome	Year 2 Outcome	Year 3 Outcome	Desired Outcome for 2023–24
Percentage of teachers misassigned	2019-20: 0%	2020-2021: 60%			0%
Percentage of students graduating having completed the A-G sequence by of courses	2019-20: 18.18%	2020-2021: 33.4%			22.18%
Percentage of students passing the Advanced Placement tests with a 3 or better	2019-20: 38%	2020-21: 50%			46%
Percentage of students who have met or exceeded the the standard on the CAASPP English Test (11th grade)	2018-19: 41.41%	2020-21: 38.85%			48%
Percentage of students who have	2018-19: 11.61%	202-21: 13.46%			18%

Metric	Baseline	Year 1 Outcome	Year 2 Outcome	Year 3 Outcome	Desired Outcome for 2023–24
met or exceed the standard on the CAASPP Math Test (11th grade)					
CTE course completion rate (average per student)	2019-20: 6.4	2020-21: 4			8.4
Graduation Rate (4 year cohort)	2019-20: 90.1%	2020-21: 90.4%			92.1%
Average Student GPA	2019-20: 2.76	2020-21: 2.71			2.95
English Learner Reclassification Rate	2020-21: 10.2%	2021-22: 13.5%			12.2%
Percentage of courses with sufficient materials to implement common core state standards	2020-21: 100%	2021-22:100%			100%

Actions

Action #	Title	Description	Total Funds	Contributing
1.1	Instructional Staff and Professional Development	The District attracted and retained highly qualified teachers, and provide quality professional development, such as working with the UCLA Curtis Center for Math Professional Development.	\$3,198,623.00	No
1.2	Support Staff	Provide academic support by providing: a. School counselors at Corning High and Centennial High b. Library technician and Career Center technician c. School psychologist	\$577,830.00	Yes

Action #	Title	Description	Total Funds	Contributing
1.3	Instructional Materials	Provide instructional materials for: a. A-G approved courses b. Career Technical Education courses c. State Standards aligned courses d. Academic interventions (iLab, Skills Center)	\$260,699.00	Yes
1.4	Assessments	Provide College/Career Assessments: a. ACT assessments b. Career assessments c. AP Tests d. SAT	\$16,256.00	Yes
1.5	CTE Equipment, Supplies, and Technology	Provided Career Technical Education Equipment and Technology, including items necessary for pathway expansion.	\$270,855.00	No
1.6	English Learner Instructional Staff	Provided highly qualified staff to instruct and support EL students, primarily in mainstream settings.	\$333,275.00	Yes
1.7	English Learner Instructional Materials	Provide Books and Supplemental Materials for the ELD support classes	\$9,183.00	Yes
1.8	English Learner Professional Development	Provide training and support for the ELD Staff	\$7,000.00	Yes

Action #	Title	Description	Total Funds	Contributing
1.9	English Learner Support Staff	Provided an English Learner Counselor and other support services to help increase the number of students earning the state seal in biliteracy.	\$239,665.00	Yes
1.10	Credit Recovery and Remediation	Provide Educational Options for credit recovery through: a. High School Subjects Lab b. Summer School c. Continuation High School d. Independent Study Program	\$465,002.00	Yes
1.11	Implementing and Monitoring State Standards	Monitor, Evaluate and Assess the progress towards implementation of the standards through: a. Walk-through and formal evaluation b. Providing an testing coordinator c. Developing local assessments aligned to the new standards d. Reading assessments through Renaissance e. Newsela curriculum and assessments	\$64,231.00	Yes
1.12	Technology Equipment, Supplies, and Services	Provide the Technology to monitor the implementation of the standards and to monitor the student's progress toward mastering the standards via: a. Progress Advisor program b. Aeries Analytics program c. Sufficient hardware to support the software d. Technical support for the hardware and software e. Professional development in the use of the technology f. Purchase of additional Chromebook mobile labs	\$407,011.00	Yes

Goal Analysis [2021-22]

An analysis of how this goal was carried out in the previous year.

A description of any substantive differences in planned actions and actual implementation of these actions.

Overall, the District implemented the actions/services that were planned for the 2021-22 school year. Under actions 1,2,3,4,8,9,10,11 and 12, the District spent equal to or more funding as anticipated. This allowed for highly qualified staff, provision of academic support, sufficient instructional materials, college/career assessments, investment in Career Technical Education (CTE), staff, materials and training for ELD courses, an English learner counselor, options for credit recovery, monitoring student progress, and necessary expenditures on technology. In action 5, the District anticipates continued investment, specifically in larger equipment and facilities, in the coming years. Under action 6, the District spent less concentration/supplemental funds than expected due to additional expenditures from Title I funds. The only challenges in implementing the goals/actions/services continue to be maximizing the benefit of all District money for students while maintaining appropriate use of supplemental and concentration money. For example, the District receives grants and federal funding targeted for some of the same students that supplemental/concentration funds are for. At the same time, this can be viewed as a success because the LCAP combined with these other programs is forcing more stakeholders to engage in planning.

An explanation of material differences between Budgeted Expenditures and Estimated Actual Expenditures and/or Planned Percentages of Improved Services and Estimated Actual Percentages of Improved Services.

- Action 1.1: Because this included all our staff we removed the expense from contributing.
- Action 1.4: The District did not have as many students participate in the College/Career Assessments as projected, additionally, the CSU and UC have stopped requiring ACT and SAT tests, so fewer students are taking them.
- Action 1.6: Costs were increased due to the District implementing training for the English department to give them tools and guidance working with this population of students.
- Action 1.11: Costs were increased again due to the District adding coaching to this action.

There was a material differences in all salaries and benefits due to a negotiated increase for all employees of 5%. There was an increase to all benefits due to a health benefit cap increase of \$1200 per employee annually along with the continual rising cost of STRS and PERS. There are minor changes with some salaries in Core, A-G and CTE due to changes in the Master Schedule, current staffing and classes offered.

An explanation of how effective the specific actions were in making progress toward the goal.

The actions have been fairly effective at recruiting and maintaining highly qualified staff, given the current hiring atmosphere in the country. Academic supports described in action 2 were effective with regard to EL and Hispanic graduation rate, which are both remain strong. The District has invested heavily in instructional materials, specifically for CTE courses and technology (Chromebooks). As a result, the average number of CTE courses completed by students continues to grow, although there was a slight drop this year, likely due to Covid related issues and students having less room in their schedules for electives. Staff support for ELD classes, including professional development and

training opportunities, continues to expand and seems to be effective as evidenced by EL graduation rates. Although specific equity groups are trending up with regard to graduation rate, options for credit recovery may not be entirely effective based on overall graduation rate as reported on the dashboard. Implementation of standards remains a strong area for the District as a result of continued investment in oversight of curriculum and instruction. Access to data throughout the District continues to expand as a result of investment in technology to monitor student progress.

A description of any changes made to the planned goal, metrics, desired outcomes, or actions for the coming year that resulted from reflections on prior practice.

No major changes.

A report of the Total Estimated Actual Expenditures for last year's actions may be found in the Annual Update Table. A report of the Estimated Actual Percentages of Improved Services for last year's actions may be found in the Contributing Actions Annual Update Table.

Goals and Actions

Goal

Goal #	Description
2	Create a safe and well-maintained learning environment that promotes respect and responsibility among students.

An explanation of why the LEA has developed this goal.

This goal has been developed in order to assure that our students have a safe and orderly school environment in which to learn. The California School Dashboard primarily measures this through school suspension data, and this has been a focus of our District for several years.

Measuring and Reporting Results

Metric	Baseline	Year 1 Outcome	Year 2 Outcome	Year 3 Outcome	Desired Outcome for 2023–24
Averaged daily student attendance percentage	2019-20: 93.37	2020-21: 95.02%			96%
Percentage of students that are chronically absent	2018-19: 11.8	2020-21: 38%			8%
Total suspensions	2019-20: 56	2020-21: 81			50
Annual Facilities Inspection Tool report	2020-21: Good	2021-22: Good			Good
Expulsion rate	2019-20: 0	2020-21: 0			0

Actions

Action #	Title	Description	Total Funds	Contributing
2.1	Opportunities for parental involvement	Provide Opportunities for Parental Involvement via: a. District English Learner Advisory Committee b. Native Language support	\$37,438.00	Yes

Action #	Title	Description	Total Funds	Contributing
		c. School Messenger d. Translation of materials sent home into native language		
2.2	Varied course offerings	Provide a variety of Course Offerings: a. College/Career Readiness b. Health c. Technology d. Reading Intervention e. Mathematics support	\$390,841.00	Yes
2.3		Provide Attendance monitoring and intervention through: a. Attendance support personnel b. Student Information System c. Technology support d. Administrative support	\$190,117.00	Yes
2.4	Academic and behavioral support programs and services	Provide Programs and Services to monitor and support students: a. Behavior Intervention Program b. Administrative Support c. Counseling Support d. Para Educator Support e. Positive Behavior Intervention System f. iLab alternative setting on main campus	\$289,237.00	Yes
2.5	Student transportation	Provide Transportation (Home to School) a. General bus transportation: The District continues to provide home-to-school transportation for all students. This cost is above and beyond the State calculated MOE. In	\$374,754.00	Yes

Action #	Title	Description	Total Funds	Contributing
		our rural low-socioeconomic area transportation services are key to the instructional program as our students would not attend school if we did not provide these services. a. General bus transportation b. Specialized transportation for students with disabilities		
2.6	Student food services	Provide Food Services for breakfast and lunch	\$723,112.00	No
2.7	Attendance goals for students w/ disabilities	Incorporate Attendance Goals as part of the Individualized Education Program Process	\$288,352.00	No
2.8	Outside agency support	Contract Outside Agency Support: a. School Attendance Review Board b. School Resource Officer	\$86,000.00	Yes
2.9	Academic support staff and programs	Provide Program Services and Support a. Saturday School b. Training of Staff members c. Academic Skills Support Center d. Special Education Counselor	\$65,790.00	Yes
2.10	Maintenance of facilities	Provide the Materials and Supplies needed to keep the facilities in good repair.	\$312,909.00	No

Action #	Title	Description	Total Funds	Contributing
2.11	Utilities	Provide the Utilities necessary to keep the District facilities in good repair.	\$259,750.00	No
2.12	Master facilities planning	Developed a long term plan to upgrade the District facilities, these funds were expended on carrying out the district plan for facility upgrades.	\$138,600.00	No

Goal Analysis [2021-22]

An analysis of how this goal was carried out in the previous year.

A description of any substantive differences in planned actions and actual implementation of these actions.

Overall, the actions and services described for goal 2 were implemented. Opportunities were provided for parental support, a variety of course offerings were made, and attendance was monitored through personnel and technology. Programs and services were paid for that monitor and support students. Transportation and food services were provided while also contracting out with outside agencies for student support. The same MFT services continue to be provided to students, but the grant pays the counseling service directly rather than channeling those funds through the District. Attendance goals were incorporated into IEP's and program services and support, such as an academic skills support center, were provided. Facilities were still kept in excellent condition. Most of the actions listed in this goal were successful. Probably the biggest challenge in this area remains finding funds for new construction and modernization of school facilities. Despite passing a local bond and pursuing all state monies available for construction, the District continues to work to piecemeal funds for all necessary projects.

An explanation of material differences between Budgeted Expenditures and Estimated Actual Expenditures and/or Planned Percentages of Improved Services and Estimated Actual Percentages of Improved Services.

- Action 2.1: Opportunities for in person meetings were hampered again by Covid regulations and quarantines. The District anticipates utilizing these funds fully moving forward.
- Action 2.3: Only a portion of the overseeing Administrator's salaries comes from the LCFF funds, the remainder in non LCFF funded.
- Action 2.4: The contributing amount for this action is less due to most of the planned expenditures being moved out of LCFF funds or being captured in other actions.
- Action 2.8: The anticipated costs for the School Resource Office were higher than the actual costs, causing the material difference deficit for this action.

There is a material difference for all salaries and benefits due to a negotiated salary increase of 5%. There was an increase to benefits due to a health benefit cap increase of \$1200 per employee annually along with the continual rising cost of STRS and PERS. The translation service

was not used due to having current bilingual employees complete translation services based on contract language with a specific rate for those services.

An explanation of how effective the specific actions were in making progress toward the goal.

The actions and services have been effective with regard to attendance. The Districtwide average attendance percentage went back above 95%. Suspensions district-wide remain low when compared to historical local rates and there were no expulsions. Beyond the universal strategies used to help students be successful and desire to attend school, there were numerous opportunities for parental input. The approach has been effective in providing academic support for the students. Staff have had the opportunity engage students in various events that have challenged and motivated them. The commitment of District funds to the maintenance and upkeep of the District facilities has been effective in keeping the school in excellent condition, a safe and clean environment for the students. Lastly, students have had safe transportation to and from school and have had nutritious meals for breakfast, lunch, and supper.

A description of any changes made to the planned goal, metrics, desired outcomes, or actions for the coming year that resulted from reflections on prior practice.

No changes.

A report of the Total Estimated Actual Expenditures for last year's actions may be found in the Annual Update Table. A report of the Estimated Actual Percentages of Improved Services for last year's actions may be found in the Contributing Actions Annual Update Table.

Increased or Improved Services for Foster Youth, English Learners, and Low-Income Students [2022-23]

Projected LCFF Supplemental and/or Concentration Grants	Projected Additional LCFF Concentration Grant (15 percent)
2,866,320	294,602

Required Percentage to Increase or Improve Services for the LCAP Year

Projected Percentage to Increase or Improve Services for the Coming School Year	LCFF Carryover — Percentage	LCFF Carryover — Dollar	Total Percentage to Increase or Improve Services for the Coming School Year
26.34%	0.00%	\$0.00	26.34%

The Budgeted Expenditures for Actions identified as Contributing may be found in the Contributing Actions Table.

Required Descriptions

For each action being provided to an entire school, or across the entire school district or county office of education (COE), an explanation of (1) how the needs of foster youth, English learners, and low-income students were considered first, and (2) how these actions are effective in meeting the goals for these students.

Goal 1 Action 1 - Instruction Staff and Professional Development - To maintain appropriate staffing ratios for each grade level. These services are principally directed and are an effective use of funds, targeting our low-income and all students in meeting goals in the state priority areas, 1 and 6 through the support of basic Instruction and

teacher staffing. To provide staff and parents professional learning opportunities that promote efficient parent/student and parent/educator strategies to aid in the improvement of their student's academic success. These services are primarily directed and effective when targeting our low-income and all students in meeting goals in the state priority areas, 2, 4, 7, and 8 through the training involving core curriculum, assessments, and student records information.

Goal 1 Action 2 - Academic Support Staff - To provide students with appropriate and relevant intervention supports an appropriate curriculum that meets the needs of students as they progress towards mastery of academic achievement. These services are principally directed and are an effective use of funds, targeting our low-income and all students in meeting goals in the state priority areas, 2, 4, 7, and 8 through the hiring, retaining, and training of "Highly Qualified" teachers and use and purchase of tools, software, and resources to enhance student language and literacy.

Goal 1 Action 3 - Instructional Materials - To provide necessary and relevant instructional materials and supplies to help teachers incorporate responsive teaching and strategies that related to the Common Core State Standards. These services are targeting all students including low-income students in meeting the goals in the state priority areas, 2, 4, 7, and 8 through the purchase of classroom supplies.

Goal 1 Action 4 - Student Assessments - To provide students the opportunity to take college and career readiness assessments that will allow them to pursue post-secondary opportunities. These services are principally directed and are an effective use of funds, targeting our low-income and all students in meeting goals in the state priority areas, 2, 4, 7, and 8 through regular, routine, scheduled teacher collaboration time, including monitoring and support.

Goal 1 Action 5 - CTE Equipment, Supplies, and Technology - To provide the necessary materials for all students to take high quality CTE courses that will prepare them for career or training programs after high school. These services are principally directed and are an effective use of funds, targeting our low-income and all students in meeting goals in the state priority areas, 2, 4, 7, and 8 through the continuation of successful evidence-based programs, maintaining college and career preparation programs for students, participation of college and career events to include workshops, guest speakers, and high quality CTE programs., and to provide opportunities for age-appropriate work experience opportunities.

Goal 1 Action 6 - English Learner Instruction Staff - To provide the necessary staff for English Learners to receive high quality instruction and support in language development and mainstream courses. These services are principally directed and are an effective use of funds, targeting our English Learner and all students

in meeting goals in the state priority areas, 2, 4, 7, and 8 through the provision of these supports.

Goal 1 Action 7 - English Learner Instructional Materials - To provide the necessary instructional materials for English Learners to receive high quality instruction and support in language development and mainstream courses. These services are principally directed and are an effective use of funds, targeting our English Learner and all students in meeting goals in the state priority areas, 2, 4, 7, and 8 through the provision of these supports.

Goal 1 Action 8 - English Learner Professional Development - To provide educators and district staff with training that promotes a cohesive understanding and supportive systems in understanding and conducting day-to-day practice to achieve academic and instructional success. These services are principally directed and are an

effective use of funds, targeting our low-income and all students in meeting goals in the state priority areas, 2, 4, 7, and 8 through the implementation of quality instructional strategies.

Goal 1 Action 9 - English Learner Support Staff - To provide students with appropriate and relevant intervention supports an appropriate staff that meets the needs of students as they progress towards mastery of academic achievement. These services are principally directed and are an effective use of funds, targeting our low-income, English Learners and all students in meeting goals in the state priority areas, 2, 4, 7, and 8 through the hiring, retaining, and training of "Highly Qualified" teachers and use and purchase of tools, software, and resources to enhance student language and literacy.

Goal 1 Action 10 - Credit Recovery and Remediation - To provide educational, recreational, and social activities for students that align with and extend beyond the mandatory instructional/academic day. These services are principally directed and are an effective use of funds, targeting our low-income and all students in meeting the district's goals in the state priority areas, 2, 4, 7, and 8 through the purchase credit recovery software licenses (including staffing), staffing for homework assistance and tutoring; field trips supporting college and career activities, providing staffing and equipment for exercise opportunities and intramural sports programs; ensuring student interest enrichment activities are available, and by fulfilling base needs at non After School Program Grant Supported school sites.

Goal 1 Action 11 - Implementing and monitoring state standards - To continue in the implementation and monitoring of state standards in all coursework. These services are principally directed and are an effective use of funds, targeting our low-income and all students in meeting the district's goals in the state priority areas, 2, 4, 7, and 8 through the purchase of new materials, professional learning for staff, and collaboration time.

Goal 1 Action 12 - Technology Equipment, Supplies, and Services - To enhance student access to information technologies that promote increased learning and academic achievement. These services are principally directed and are an effective use of funds, targeting our low-income and all students in meeting goals in the state priority areas, 2, 4, 7, and 8 through the annual purchase and replacement of Chromebooks / technology devices and secure storage carts for students and staff.

Goal 2 Action 1 - Parental Involvement - To develop and foster relationships with parents that lead to active and meaningful engagement supporting student academic success. These services are principally directed and are an effective use of funds, targeting our low-income and all students in meeting the goals in the state priority areas, 3 and 5 through the facilitation of Parent involvement activities.

Goal 2 Action 2 - Course Offerings - To provide necessary and relevant instructional materials and supplies, along with staffing, to use responsive teaching and strategies that related to not only core offerings, but also other CCR classes such as health, technology, and intervention. These services are principally

directed and are an effective use of funds, targeting all students including low-income students in meeting the goals in the state priority areas, 2, 4, 7, and 8 through the purchase of classroom supplies.

Goal 2 Action 3 - Monitor and intervene in student attendance - To provide a system of supports that enables students to be academically successful through regular and on-time attendance. These services are principally directed and are an effective use of funds, targeting our low-income and all students in meeting the charter school's goals in the state priority areas, 3 and 5 through Improve student attendance accountability

Goal 2 Action 4 - Academic and behavioral support programs and services - To provide students with behavioral and academic supports that blend with District career and college strategies, activities, and opportunities, Preparing students for continuation of the educational path into college and with accurate and relevant resources when entering into the workforce. These services are principally directed and are an effective use of funds, targeting our low-income and all students in meeting goals in the state priority areas, 2, 4, 7, and 8 through the continuation of successful evidence-based programs, maintaining college and career guidance support to students, and providing supplemental resources, programs, and services to students and families.

Goal 2 Action 5 - Student transportation - To provide students with safe and reliable transportation to and from school and after school activities.

Goal 2 Action 6 - Food Services - To provide nutritious and high quality breakfast, lunch and supper to students.

Goal 2 Action 7 - Attendance for Students with Disabilities - To provide a system of supports that enables students with disabilities to be academically successful through regular and on-time attendance. These services are principally directed and are an effective use of funds, targeting our low-income and all students in meeting the charter school's goals in the state priority areas, 3 and 5 through Improve student attendance accountability

Goal 2 Action 8 - Outside Agency Support - To provide a system of supports for our students in cooperation with outside agencies (governmental, non-profit, educational, law enforcement, business partners, etc) that enables them to be college career ready. These services are principally directed and are an effective use of funds, targeting our low-income and all students in meeting goals in the state priority areas, 2, 4, 7, and 8 through the provision of mental health and other tier 3 services.

Goal 2 Action 9 - Academic support staff and programs - To provide students with appropriate and relevant intervention supports an appropriate staff that meets the needs of students as they progress towards mastery of academic achievement. These services are

principally directed and are an effective use of funds, targeting our low-income, English Learners and all students in meeting goals in the state priority areas, 2, 4, 7, and 8 through the hiring, retaining, and training of support staff in all District programs.

Goal 2 Action 10 - Facilities - To provide a safe, functional, and well-designed educational facility in which students can learn effectively.

Goal 2 Action 11 - Utilities - To provide a safe, functional, and well-designed educational facility in which students can learn effectively.

Goal 2 Action 12 - Master facilities planning - To plan for long term improvements to facilities to accommodate for growing and diversifying needs in our student body.

A description of how services for foster youth, English learners, and low-income students are being increased or improved by the percentage required.

All actions/services are proposed to ensure positive outcomes for student achievement, academically, socially, and emotionally, for low-income and all students on campus. Our District aims to allow its students to pursue any postsecondary opportunity they choose after high school. These actions and services reflect that goal. Although targeted funds are principally directed towards our low-income students, all students are served well with the use of these funds to increase academic achievement and preparation for college and career.

A description of the plan for how the additional concentration grant add-on funding identified above will be used to increase the number of staff providing direct services to students at schools that have a high concentration (above 55 percent) of foster youth, English learners, and low-income students, as applicable.

The district hired an additional teacher (\$39,703), para educator (\$25,564), added a full time ISP teacher (\$111,329) and spent money on stipends for teachers taking on ISP caseloads (\$35,273)) to help support the growing number of ISP students.

Staff-to-student ratios by type of school and concentration of unduplicated students	•	Schools with a student concentration of greater than 55 percent
Staff-to-student ratio of classified staff providing direct services to students		44:1
Staff-to-student ratio of certificated staff providing direct services to students		17:1

2022-23 Total Expenditures Table

Totals	LCFF Funds	Other State Funds	Local Funds	Federal Funds	Total Funds	Total Personnel	Total Non- personnel
Totals	\$7,635,651.00	\$415,732.00	\$106,446.00	\$848,701.00	\$9,006,530.00	\$7,026,099.00	\$1,980,431.00

Goal	Action #	Action Title	Student Group(s)	LCFF Funds	Other State Funds	Local Funds	Federal Funds	Total Funds
1	1.1	Instructional Staff and Professional Development	All	\$3,198,623.00				\$3,198,623.00
1	1.2	Support Staff	English Learners Foster Youth Low Income	\$577,830.00				\$577,830.00
1	1.3	Instructional Materials	English Learners Foster Youth Low Income	\$147,052.00	\$107,417.00	\$6,230.00		\$260,699.00
1	1.4	Assessments	English Learners Foster Youth Low Income	\$7,350.00	\$8,906.00			\$16,256.00
1	1.5	CTE Equipment, Supplies, and Technology	All	\$230,106.00	\$40,749.00			\$270,855.00
1	1.6	English Learner Instructional Staff	English Learners	\$194,706.00	\$121,220.00		\$17,349.00	\$333,275.00
1	1.7	English Learner Instructional Materials	English Learners				\$9,183.00	\$9,183.00
1	1.8	English Learner Professional Development	English Learners				\$7,000.00	\$7,000.00
1	1.9	English Learner Support Staff	English Learners	\$239,665.00				\$239,665.00
1	1.10	Credit Recovery and Remediation	English Learners Foster Youth Low Income	\$465,002.00				\$465,002.00

Goal	Action #	Action Title	Student Group(s)	LCFF Funds	Other State Funds	Local Funds	Federal Funds	Total Funds
1	1.11	Implementing and Monitoring State Standards	English Learners Foster Youth Low Income	\$64,231.00				\$64,231.00
1	1.12	Technology Equipment, Supplies, and Services	English Learners Foster Youth Low Income	\$398,011.00	\$9,000.00			\$407,011.00
2	2.1	Opportunities for parental involvement	English Learners Foster Youth Low Income	\$20,338.00			\$17,100.00	\$37,438.00
2	2.2	Varied course offerings	English Learners Foster Youth Low Income	\$367,032.00			\$23,809.00	\$390,841.00
2	2.3	Monitor and intervene in student attendance	English Learners Foster Youth Low Income	\$116,079.00			\$74,038.00	\$190,117.00
2	2.4	Academic and behavioral support programs and services	English Learners Foster Youth Low Income	\$215,238.00	\$16,499.00	\$38,449.00	\$19,051.00	\$289,237.00
2	2.5	Student transportation	English Learners Foster Youth Low Income	\$374,754.00				\$374,754.00
2	2.6	Student food services	All		\$41,941.00		\$681,171.00	\$723,112.00
2	2.7	Attendance goals for students w/ disabilities	Students with Disabilities Students with Disabilities	\$226,585.00		\$61,767.00		\$288,352.00
2	2.8	Outside agency support	English Learners Foster Youth Low Income	\$86,000.00				\$86,000.00
2	2.9	Academic support staff and programs	English Learners Foster Youth Low Income	\$65,790.00				\$65,790.00
2	2.10	Maintenance of facilities	All	\$312,909.00				\$312,909.00
2	2.11	Utilities	All	\$259,750.00				\$259,750.00
2	2.12	Master facilities planning	All	\$68,600.00	\$70,000.00			\$138,600.00

2022-23 Contributing Actions Table

1. Projected LCFF Base Grant	2. Projected LCFF Supplemental and/or Concentration Grants	3. Projected Percentage to Increase or Improve Services for the Coming School Year (2 divided by 1)	LCFF Carryover — Percentage (Percentage from Prior Year)	Total Percentage to Increase or Improve Services for the Coming School Year (3 + Carryover %)	4. Total Planned Contributing Expenditures (LCFF Funds)	5. Total Planned Percentage of Improved Services (%)	Planned Percentage to Increase or Improve Services for the Coming School Year (4 divided by 1, plus 5)	Totals by Type	Total LCFF Funds
10,880,970	2,866,320	26.34%	0.00%	26.34%	\$3,339,078.00	0.00%	30.69 %	Total:	\$3,339,078.00
								LEA-wide Total:	\$2,904,707.00
								Limited Total:	\$434,371.00
								Schoolwide Total:	\$0.00

Goal	Action #	Action Title	Contributing to Increased or Improved Services?	Scope	Unduplicated Student Group(s)	Location	Planned Expenditures for Contributing Actions (LCFF Funds)	Planned Percentage of Improved Services (%)
1	1.2	Support Staff	Yes	LEA-wide	English Learners Foster Youth Low Income		\$577,830.00	
1	1.3	Instructional Materials	Yes	LEA-wide	English Learners Foster Youth Low Income		\$147,052.00	
1	1.4	Assessments	Yes	LEA-wide	English Learners Foster Youth Low Income		\$7,350.00	
1	1.6	English Learner Instructional Staff	Yes	Limited to Unduplicated Student Group(s)	English Learners		\$194,706.00	
1	1.7	English Learner Instructional Materials	Yes	Limited to Unduplicated Student Group(s)	English Learners			
1	1.8	English Learner Professional Development	Yes	Limited to Unduplicated Student Group(s)	English Learners			

Goal	Action #	Action Title	Contributing to Increased or Improved Services?	Scope	Unduplicated Student Group(s)	Location	Planned Expenditures for Contributing Actions (LCFF Funds)	Planned Percentage of Improved Services (%)
1	1.9	English Learner Support Staff	Yes	Limited to Unduplicated Student Group(s)	English Learners		\$239,665.00	
1	1.10	Credit Recovery and Remediation	Yes	LEA-wide	English Learners Foster Youth Low Income		\$465,002.00	
1	1.11	Implementing and Monitoring State Standards	Yes	LEA-wide	English Learners Foster Youth Low Income		\$64,231.00	
1	1.12	Technology Equipment, Supplies, and Services	Yes	LEA-wide	English Learners Foster Youth Low Income		\$398,011.00	
2	2.1	Opportunities for parental involvement	Yes	LEA-wide	English Learners Foster Youth Low Income		\$20,338.00	
2	2.2	Varied course offerings	Yes	LEA-wide	English Learners Foster Youth Low Income		\$367,032.00	
2	2.3	Monitor and intervene in student attendance	Yes	LEA-wide	English Learners Foster Youth Low Income		\$116,079.00	
2	2.4	Academic and behavioral support programs and services	Yes	LEA-wide	English Learners Foster Youth Low Income		\$215,238.00	
2	2.5	Student transportation	Yes	LEA-wide	English Learners Foster Youth Low Income		\$374,754.00	
2	2.8	Outside agency support	Yes	LEA-wide	English Learners Foster Youth Low Income		\$86,000.00	
2	2.9	Academic support staff and programs	Yes	LEA-wide	English Learners Foster Youth Low Income		\$65,790.00	

2021-22 Annual Update Table

Totals	Last Year's Total Planned Expenditures (Total Funds)	Total Estimated Expenditures (Total Funds)
Totals	\$8,034,790.00	\$8,108,845.00

Last Year's Goal #	Last Year's Action #	Prior Action/Service Title	Contributed to Increased or Improved Services?	Last Year's Planned Expenditures (Total Funds)	Estimated Actual Expenditures (Input Total Funds)
1	1.1	Instructional Staff and Professional Development		\$3,187,172.00	3,275,121
1	1.2	Support Staff	Yes	\$514,342.00	495,400
1	1.3	Instructional Materials	Yes	\$176,990.00	180,785
1	1.4	Assessments	Yes	\$12,550.00	7,495
1	1.5	CTE Equipment, Supplies, and Technology	No	\$300,123.00	140,955
1	1.6	English Learner Instructional Staff	Yes	\$338,116.00	333,833
1	1.7	English Learner Instructional Materials	Yes	\$10,099.00	3,110
1	1.8	English Learner Professional Development	Yes	\$6,350.00	930
1	1.9	English Learner Support Staff	Yes	\$93,120.00	188,251
1	1.10	Credit Recovery and Remediation	Yes	\$554,688.00	558,051

Last Year's Goal #	Last Year's Action #	Prior Action/Service Title	Contributed to Increased or Improved Services?	Last Year's Planned Expenditures (Total Funds)	Estimated Actual Expenditures (Input Total Funds)
1	1.11	Implementing and Monitoring State Standards	Yes	\$76,938.00	99,508
1	1.12	Technology Equipment, Supplies, and Services	Yes	\$391,142.00	410,414
2	2.1	Opportunities for parental involvement	Yes	\$29,522.00	1,458
2	2.2	Varied course offerings	Yes	\$363,937.00	375,347
2	2.3	Monitor and intervene in student attendance	Yes	\$161,659.00	161,659
2	2.4	Academic and behavioral support programs and services	Yes	\$267,162.00	268,569
2	2.5	Student transportation	Yes	\$374,027.00	372,341
2	2.6	Student food services	No	\$198,893.00	218,283
2	2.7	Attendance goals for students w/ disabilities	No	\$236,063.00	270,702
2	2.8	Outside agency support	Yes	\$74,900.00	38,100
2	2.9	Academic support staff and programs	Yes	\$115,253.00	128,708
2	2.10	Maintenance of facilities	No	\$175,244.00	191,499
2	2.11	Utilities	No	\$237,900.00	272,431

Last Year's Goal #	Last Year's Action #	Prior Action/Service Title	Contributed to Increased or Improved Services?	Last Year's Planned Expenditures (Total Funds)	Estimated Actual Expenditures (Input Total Funds)
2	2.12	Master facilities planning	No	\$138,600.00	115,895

2021-22 Contributing Actions Annual Update Table

6. Estimated LCFF Supplemental and/or Concentration Grants (Input Dollar Amount)	4. Total Planned Contributing Expenditures (LCFF Funds)	7. Total Estimated Expenditures for Contributing Actions (LCFF Funds)	Difference Between Planned and Estimated Expenditures for Contributing Actions (Subtract 7 from 4)	5. Total Planned Percentage of Improved Services (%)	8. Total Estimated Percentage of Improved Services (%)	Difference Between Planned and Estimated Percentage of Improved Services (Subtract 5 from 8)
2,862,704	\$3,051,771.00	\$2,892,568.00	\$159,203.00	0.00%	0.00%	0.00%

Last Year's Goal#	Last Year's Action #	Prior Action/Service Title	Contributing to Increased or Improved Services?	Last Year's Planned Expenditures for Contributing Actions (LCFF Funds)	Estimated Actual Expenditures for Contributing Actions (Input LCFF Funds)	Planned Percentage of Improved Services	Estimated Actual Percentage of Improved Services (Input Percentage)
1	1.2	Support Staff	Yes	\$514,342.00	495,400.00		
1	1.3	Instructional Materials	Yes	\$73,447.00	56,066.00		
1	1.4	Assessments	Yes	\$450.00	1,070.00		
1	1 1.6 English Learner Instructional Staff		Yes	\$141,352.00	333,833.00		
1	1.7	English Learner Instructional Materials	Yes		0.00		
1	1.8	English Learner Professional Development	Yes		0.00		
1	1.9	English Learner Support Staff	Yes	\$93,120.00	81,087.00		
1	1.10	Credit Recovery and Remediation	Yes	\$526,688.00	558,051.00		
1	1.11	Implementing and Monitoring State Standards	Yes	\$74,338.00	99,508.00		
1	1.12	Technology Equipment, Supplies, and Services	Yes	\$357,142.00	348,279.00		
2	2.1	Opportunities for parental involvement	Yes	\$18,880.00	1,458.00		
2	2.2	Varied course offerings	Yes	\$363,937.00	239,394.00		

Last Year's Goal #	Last Year's Action #	Prior Action/Service Title	Contributing to Increased or Improved Services?	Last Year's Planned Expenditures for Contributing Actions (LCFF Funds)	Estimated Actual Expenditures for Contributing Actions (Input LCFF Funds)	Planned Percentage of Improved Services	Estimated Actual Percentage of Improved Services (Input Percentage)
2	2.3	Monitor and intervene in student attendance	Yes	\$102,885.00	49,282.00		
2	2.4	Academic and behavioral support programs and services	Yes	\$230,010.00	137,613.00		
2	2.5	Student transportation	Yes	\$374,027.00	372,341.00		
2	2.8	Outside agency support	Yes	\$74,900.00	38,100.00		
2	2.9	Academic support staff and programs	Yes	\$106,253.00	81,086.00		

2021-22 LCFF Carryover Table

9. Estimated Actual LCFF Base Grant (Input Dollar Amount)	6. Estimated Actual LCFF Supplemental and/or Concentration Grants	LCFF Carryover — Percentage (Percentage from Prior Year)	10. Total Percentage to Increase or Improve Services for the Current School Year (6 divided by 9 + Carryover %)	7. Total Estimated Actual Expenditures for Contributing Actions (LCFF Funds)	8. Total Estimated Actual Percentage of Improved Services (%)	11. Estimated Actual Percentage of Increased or Improved Services (7 divided by 9, plus 8)	12. LCFF Carryover — Dollar Amount (Subtract 11 from 10 and multiply by 9)	13. LCFF Carryover — Percentage (12 divided by 9)
10,270,711	2,862,704	0	27.87%	\$2,892,568.00	0.00%	28.16%	\$0.00	0.00%

Instructions

Plan Summary

Engaging Educational Partners

Goals and Actions

Increased or Improved Services for Foster Youth, English Learners, and Low-Income Students

For additional questions or technical assistance related to the completion of the Local Control and Accountability Plan (LCAP) template, please contact the local county office of education (COE), or the California Department of Education's (CDE's) Local Agency Systems Support Office, by phone at 916-319-0809 or by email at lcff@cde.ca.gov.

Introduction and Instructions

The Local Control Funding Formula (LCFF) requires local educational agencies (LEAs) to engage their local educational partners in an annual planning process to evaluate their progress within eight state priority areas encompassing all statutory metrics (COEs have 10 state priorities). LEAs document the results of this planning process in the LCAP using the template adopted by the State Board of Education.

The LCAP development process serves three distinct, but related functions:

- Comprehensive Strategic Planning: The process of developing and annually updating the LCAP supports comprehensive strategic planning (California Education Code [EC] Section 52064[e][1]). Strategic planning that is comprehensive connects budgetary decisions to teaching and learning performance data. LEAs should continually evaluate the hard choices they make about the use of limited resources to meet student and community needs to ensure opportunities and outcomes are improved for all students.
- Meaningful Engagement of Educational Partners: The LCAP development process should result in an LCAP that reflects decisions made through meaningful engagement (EC Section 52064[e][1]). Local educational partners possess valuable perspectives and insights about an LEA's programs and services. Effective strategic planning will incorporate these perspectives and insights in order to identify potential goals and actions to be included in the LCAP.
- Accountability and Compliance: The LCAP serves an important accountability function because aspects of the LCAP template require LEAs to show that they have complied with various requirements specified in the LCFF statutes and regulations, most notably:
 - o Demonstrating that LEAs are increasing or improving services for foster youth, English learners, and low-income students in proportion to the amount of additional funding those students generate under LCFF (*EC* Section 52064[b][4-6]).
 - Establishing goals, supported by actions and related expenditures, that address the statutory priority areas and statutory metrics (EC sections 52064[b][1] and [2]).
 - o Annually reviewing and updating the LCAP to reflect progress toward the goals (EC Section 52064[b][7]).

The LCAP template, like each LEA's final adopted LCAP, is a document, not a process. LEAs must use the template to memorialize the outcome of their LCAP development process, which should: (a) reflect comprehensive strategic planning (b) through meaningful engagement with educational partners that (c) meets legal requirements, as reflected in the final adopted LCAP. The sections included within the LCAP template do not and cannot reflect the full development process, just as the LCAP template itself is not intended as a tool for engaging educational partners.

If a county superintendent of schools has jurisdiction over a single school district, the county board of education and the governing board of the school district may adopt and file for review and approval a single LCAP consistent with the requirements in *EC* sections 52060, 52062, 52066, 52068, and 52070. The LCAP must clearly articulate to which entity's budget (school district or county superintendent of schools) all budgeted and actual expenditures are aligned.

The revised LCAP template for the 2021–22, 2022–23, and 2023–24 school years reflects statutory changes made through Assembly Bill 1840 (Committee on Budget), Chapter 243, Statutes of 2018. These statutory changes enhance transparency regarding expenditures on actions included in the LCAP, including actions that contribute to meeting the requirement to increase or improve services for foster youth, English learners, and low-income students, and to streamline the information presented within the LCAP to make adopted LCAPs more accessible for educational partners and the public.

At its most basic, the adopted LCAP should attempt to distill not just what the LEA is doing for students in transitional kindergarten through grade twelve (TK–12), but also allow educational partners to understand why, and whether those strategies are leading to improved opportunities and outcomes for students. LEAs are strongly encouraged to use language and a level of detail in their adopted LCAPs intended to be meaningful and accessible for the LEA's diverse educational partners and the broader public.

In developing and finalizing the LCAP for adoption, LEAs are encouraged to keep the following overarching frame at the forefront of the strategic planning and educational partner engagement functions:

Given present performance across the state priorities and on indicators in the California School Dashboard (Dashboard), how is the LEA using its budgetary resources to respond to TK–12 student and community needs, and address any performance gaps, including by meeting its obligation to increase or improve services for foster youth, English learners, and low-income students?

LEAs are encouraged to focus on a set of metrics and actions that the LEA believes, based on input gathered from educational partners, research, and experience, will have the biggest impact on behalf of its TK–12 students.

These instructions address the requirements for each section of the LCAP, but may include information about effective practices when developing the LCAP and completing the LCAP itself. Additionally, information is included at the beginning of each section emphasizing the purpose that each section serves.

Plan Summary Purpose

A well-developed Plan Summary section provides a meaningful context for the LCAP. This section provides information about an LEA's community as well as relevant information about student needs and performance. In order to provide a meaningful context for the rest of the LCAP, the content of this section should be clearly and meaningfully related to the content included in the subsequent sections of the LCAP.

Requirements and Instructions

General Information – Briefly describe the LEA, its schools, and its students in grades TK–12, as applicable to the LEA. For example, information about an LEA in terms of geography, enrollment, or employment, the number and size of specific schools, recent community challenges, and other such information as an LEA wishes to include can enable a reader to more fully understand an LEA's LCAP.

Reflections: Successes – Based on a review of performance on the state indicators and local performance indicators included in the Dashboard, progress toward LCAP goals, local self-assessment tools, input from educational partners, and any other information, what progress is the LEA most proud of and how does the LEA plan to maintain or build upon that success? This may include identifying specific examples of how past increases or improvements in services for foster youth, English learners, and low-income students have led to improved performance for these students.

Reflections: Identified Need – Referring to the Dashboard, identify: (a) any state indicator for which overall performance was in the "Red" or "Orange" performance category or any local indicator where the LEA received a "Not Met" or "Not Met for Two or More Years" rating AND (b) any state indicator for which performance for any student group was two or more performance levels below the "all student" performance. What steps is the LEA planning to take to address these areas of low performance and performance gaps? An LEA that is required to include a goal to address one or more consistently low-performing student groups or low-performing schools must identify that it is required to include this goal and must also identify the applicable student group(s) and/or school(s). Other needs may be identified using locally collected data including data collected to inform the self-reflection tools and reporting local indicators on the Dashboard.

LCAP Highlights – Identify and briefly summarize the key features of this year's LCAP.

Comprehensive Support and Improvement – An LEA with a school or schools identified for comprehensive support and improvement (CSI) under the Every Student Succeeds Act must respond to the following prompts:

- Schools Identified: Identify the schools within the LEA that have been identified for CSI.
- **Support for Identified Schools**: Describe how the LEA has or will support the identified schools in developing CSI plans that included a school-level needs assessment, evidence-based interventions, and the identification of any resource inequities to be addressed through the implementation of the CSI plan.
- **Monitoring and Evaluating Effectiveness**: Describe how the LEA will monitor and evaluate the implementation and effectiveness of the CSI plan to support student and school improvement.

Engaging Educational Partners

Purpose

Significant and purposeful engagement of parents, students, educators, and other educational partners, including those representing the student groups identified by LCFF, is critical to the development of the LCAP and the budget process. Consistent with statute, such engagement should support comprehensive strategic planning, accountability, and improvement across the state priorities and locally identified priorities (*EC* Section 52064[e][1]). Engagement of educational partners is an ongoing, annual process.

This section is designed to reflect how the engagement of educational partners influenced the decisions reflected in the adopted LCAP. The goal is to allow educational partners that participated in the LCAP development process and the broader public understand how the LEA engaged educational partners and the impact of that engagement. LEAs are encouraged to keep this goal in the forefront when completing this section.

Statute and regulations specify the educational partners that school districts and COEs must consult when developing the LCAP: teachers, principals, administrators, other school personnel, local bargaining units of the LEA, parents, and students. Before adopting the LCAP, school districts and COEs must share it with the Parent Advisory Committee and, if applicable, to its English Learner Parent Advisory Committee. The superintendent is required by statute to respond in writing to the comments received from these committees. School districts and COEs must also consult with the special education local plan area administrator(s) when developing the LCAP.

Statute requires charter schools to consult with teachers, principals, administrators, other school personnel, parents, and students in developing the LCAP. The LCAP should also be shared with, and LEAs should request input from, schoolsite-level advisory groups, as applicable (e.g., schoolsite councils, English Learner Advisory Councils, student advisory groups, etc.), to facilitate alignment between schoolsite and district-level goals and actions.

Information and resources that support effective engagement, define student consultation, and provide the requirements for advisory group composition, can be found under Resources on the following web page of the CDE's website: https://www.cde.ca.gov/re/lc/.

Requirements and Instructions

Below is an excerpt from the 2018–19 *Guide for Annual Audits of K–12 Local Education Agencies and State Compliance Reporting*, which is provided to highlight the legal requirements for engagement of educational partners in the LCAP development process:

Local Control and Accountability Plan:

For county offices of education and school districts only, verify the LEA:

- a) Presented the local control and accountability plan to the parent advisory committee in accordance with Education Code section 52062(a)(1) or 52068(a)(1), as appropriate.
- b) If applicable, presented the local control and accountability plan to the English learner parent advisory committee, in accordance with Education Code section 52062(a)(2) or 52068(a)(2), as appropriate.

- c) Notified members of the public of the opportunity to submit comments regarding specific actions and expenditures proposed to be included in the local control and accountability plan in accordance with Education Code section 52062(a)(3) or 52068(a)(3), as appropriate.
- d) Held at least one public hearing in accordance with Education Code section 52062(b)(1) or 52068(b)(1), as appropriate.
- e) Adopted the local control and accountability plan in a public meeting in accordance with Education Code section 52062(b)(2) or 52068(b)(2), as appropriate.

Prompt 1: "A summary of the process used to engage educational partners and how this engagement was considered before finalizing the LCAP."

Describe the engagement process used by the LEA to involve educational partners in the development of the LCAP, including, at a minimum, describing how the LEA met its obligation to consult with all statutorily required educational partners as applicable to the type of LEA. A sufficient response to this prompt must include general information about the timeline of the process and meetings or other engagement strategies with educational partners. A response may also include information about an LEA's philosophical approach to engaging its educational partners.

Prompt 2: "A summary of the feedback provided by specific educational partners."

Describe and summarize the feedback provided by specific educational partners. A sufficient response to this prompt will indicate ideas, trends, or inputs that emerged from an analysis of the feedback received from educational partners.

Prompt 3: "A description of the aspects of the LCAP that were influenced by specific input from educational partners."

A sufficient response to this prompt will provide educational partners and the public with clear, specific information about how the engagement process influenced the development of the LCAP. The response must describe aspects of the LCAP that were influenced by or developed in response to the educational partner feedback described in response to Prompt 2. This may include a description of how the LEA prioritized requests of educational partners within the context of the budgetary resources available or otherwise prioritized areas of focus within the LCAP. For the purposes of this prompt, "aspects" of an LCAP that may have been influenced by educational partner input can include, but are not necessarily limited to:

- Inclusion of a goal or decision to pursue a Focus Goal (as described below)
- Inclusion of metrics other than the statutorily required metrics
- Determination of the desired outcome on one or more metrics
- Inclusion of performance by one or more student groups in the Measuring and Reporting Results subsection
- Inclusion of action(s) or a group of actions
- Elimination of action(s) or group of actions
- Changes to the level of proposed expenditures for one or more actions

- Inclusion of action(s) as contributing to increased or improved services for unduplicated services
- Determination of effectiveness of the specific actions to achieve the goal
- Determination of material differences in expenditures
- Determination of changes made to a goal for the ensuing LCAP year based on the annual update process
- Determination of challenges or successes in the implementation of actions

Goals and Actions

Purpose

Well-developed goals will clearly communicate to educational partners what the LEA plans to accomplish, what the LEA plans to do in order to accomplish the goal, and how the LEA will know when it has accomplished the goal. A goal statement, associated metrics and expected outcomes, and the actions included in the goal should be in alignment. The explanation for why the LEA included a goal is an opportunity for LEAs to clearly communicate to educational partners and the public why, among the various strengths and areas for improvement highlighted by performance data and strategies and actions that could be pursued, the LEA decided to pursue this goal, and the related metrics, expected outcomes, actions, and expenditures.

A well-developed goal can be focused on the performance relative to a metric or metrics for all students, a specific student group(s), narrowing performance gaps, or implementing programs or strategies expected to impact outcomes. LEAs should assess the performance of their student groups when developing goals and the related actions to achieve such goals.

Requirements and Instructions

LEAs should prioritize the goals, specific actions, and related expenditures included within the LCAP within one or more state priorities. LEAs should consider performance on the state and local indicators, including their locally collected and reported data for the local indicators that are included in the Dashboard in determining whether and how to prioritize its goals within the LCAP.

In order to support prioritization of goals, the LCAP template provides LEAs with the option of developing three different kinds of goals:

- Focus Goal: A Focus Goal is relatively more concentrated in scope and may focus on a fewer number of metrics to measure improvement. A Focus
 Goal statement will be time bound and make clear how the goal is to be measured.
- Broad Goal: A Broad Goal is relatively less concentrated in its scope and may focus on improving performance across a wide range of metrics.
- Maintenance of Progress Goal: A Maintenance of Progress Goal includes actions that may be ongoing without significant changes and allows an LEA to track performance on any metrics not addressed in the other goals of the LCAP.

At a minimum, the LCAP must address all LCFF priorities and associated metrics.

Focus Goal(s)

Goal Description: The description provided for a Focus Goal must be specific, measurable, and time bound. An LEA develops a Focus Goal to address areas of need that may require or benefit from a more specific and data intensive approach. The Focus Goal can explicitly reference the metric(s) by which achievement of the goal will be measured and the time frame according to which the LEA expects to achieve the goal.

Explanation of why the LEA has developed this goal: Explain why the LEA has chosen to prioritize this goal. An explanation must be based on Dashboard data or other locally collected data. LEAs must describe how the LEA identified this goal for focused attention, including relevant consultation with educational partners. LEAs are encouraged to promote transparency and understanding around the decision to pursue a focus goal.

Broad Goal

Goal Description: Describe what the LEA plans to achieve through the actions included in the goal. The description of a broad goal will be clearly aligned with the expected measurable outcomes included for the goal. The goal description organizes the actions and expected outcomes in a cohesive and consistent manner. A goal description is specific enough to be measurable in either quantitative or qualitative terms. A broad goal is not as specific as a focus goal. While it is specific enough to be measurable, there are many different metrics for measuring progress toward the goal.

Explanation of why the LEA has developed this goal: Explain why the LEA developed this goal and how the actions and metrics grouped together will help achieve the goal.

Maintenance of Progress Goal

Goal Description: Describe how the LEA intends to maintain the progress made in the LCFF State Priorities not addressed by the other goals in the LCAP. Use this type of goal to address the state priorities and applicable metrics not addressed within the other goals in the LCAP. The state priorities and metrics to be addressed in this section are those for which the LEA, in consultation with educational partners, has determined to maintain actions and monitor progress while focusing implementation efforts on the actions covered by other goals in the LCAP.

Explanation of why the LEA has developed this goal: Explain how the actions will sustain the progress exemplified by the related metrics.

Required Goals

In general, LEAs have flexibility in determining what goals to include in the LCAP and what those goals will address; however, beginning with the development of the 2022–23 LCAP, LEAs that meet certain criteria are required to include a specific goal in their LCAP.

Consistently low-performing student group(s) criteria: An LEA is eligible for Differentiated Assistance for three or more consecutive years based on the performance of the same student group or groups in the Dashboard. A list of the LEAs required to include a goal in the LCAP based on student group performance, and the student group(s) that lead to identification, may be found on the CDE's Local Control Funding Formula web page at https://www.cde.ca.gov/fg/aa/lc/.

• Consistently low-performing student group(s) goal requirement: An LEA meeting the consistently low-performing student group(s) criteria must include a goal in its LCAP focused on improving the performance of the student group or groups that led to the LEA's eligibility for Differentiated

2022-23 Local Control Accountability Plan for Corning Union High School Dist

Page 50 of 65

Assistance. This goal must include metrics, outcomes, actions, and expenditures specific to addressing the needs of, and improving outcomes for, this student group or groups. An LEA required to address multiple student groups is not required to have a goal to address each student group; however, each student group must be specifically addressed in the goal. This requirement may not be met by combining this required goal with another goal.

- **Goal Description:** Describe the outcomes the LEA plans to achieve to address the needs of, and improve outcomes for, the student group or groups that led to the LEA's eligibility for Differentiated Assistance.
- Explanation of why the LEA has developed this goal: Explain why the LEA is required to develop this goal, including identifying the student group(s) that lead to the LEA being required to develop this goal, how the actions and associated metrics included in this goal differ from previous efforts to improve outcomes for the student group(s), and why the LEA believes the actions, metrics, and expenditures included in this goal will help achieve the outcomes identified in the goal description.

Low-performing school(s) criteria: The following criteria only applies to a school district or COE with two or more schools; it does not apply to a single-school district. A school district or COE has one or more schools that, for two consecutive years, received the two lowest performance levels on all but one of the state indicators for which the school(s) receive performance levels in the Dashboard and the performance of the "All Students" student group for the LEA is at least one performance level higher in all of those indicators. A list of the LEAs required to include a goal in the LCAP based on school performance, and the school(s) that lead to identification, may be found on the CDE's Local Control Funding Formula web page at https://www.cde.ca.gov/fg/aa/lc/.

- Low-performing school(s) goal requirement: A school district or COE meeting the low-performing school(s) criteria must include a goal in its LCAP focusing on addressing the disparities in performance between the school(s) and the LEA as a whole. This goal must include metrics, outcomes, actions, and expenditures specific to addressing the needs of, and improving outcomes for, the students enrolled at the low-performing school or schools. An LEA required to address multiple schools is not required to have a goal to address each school; however, each school must be specifically addressed in the goal. This requirement may not be met by combining this goal with another goal.
- **Goal Description:** Describe what outcomes the LEA plans to achieve to address the disparities in performance between the students enrolled at the low-performing school(s) and the students enrolled at the LEA as a whole.
- Explanation of why the LEA has developed this goal: Explain why the LEA is required to develop this goal, including identifying the schools(s) that lead to the LEA being required to develop this goal; how the actions and associated metrics included in this goal differ from previous efforts to improve outcomes for the school(s); and why the LEA believes the actions, metrics, and expenditures included in this goal will help achieve the outcomes for students enrolled at the low-performing school or schools identified in the goal description.

Measuring and Reporting Results:

For each LCAP year, identify the metric(s) that the LEA will use to track progress toward the expected outcomes. LEAs are encouraged to identify metrics for specific student groups, as appropriate, including expected outcomes that would reflect narrowing of any existing performance gaps.

Include in the baseline column the most recent data associated with this metric available at the time of adoption of the LCAP for the first year of the three-year plan. LEAs may use data as reported on the 2019 Dashboard for the baseline of a metric only if that data represents the most recent available (e.g., high school graduation rate).

Using the most recent data available may involve reviewing data the LEA is preparing for submission to the California Longitudinal Pupil Achievement Data System (CALPADS) or data that the LEA has recently submitted to CALPADS. Because final 2020–21 outcomes on some metrics may not be computable at the time the 2021–24 LCAP is adopted (e.g., graduation rate, suspension rate), the most recent data available may include a point in time calculation taken each year on the same date for comparability purposes.

The baseline data shall remain unchanged throughout the three-year LCAP.

Complete the table as follows:

- Metric: Indicate how progress is being measured using a metric.
- **Baseline**: Enter the baseline when completing the LCAP for 2021–22. As described above, the baseline is the most recent data associated with a metric. Indicate the school year to which the data applies, consistent with the instructions above.
- **Year 1 Outcome**: When completing the LCAP for 2022–23, enter the most recent data available. Indicate the school year to which the data applies, consistent with the instructions above.
- Year 2 Outcome: When completing the LCAP for 2023–24, enter the most recent data available. Indicate the school year to which the data applies, consistent with the instructions above.
- Year 3 Outcome: When completing the LCAP for 2024–25, enter the most recent data available. Indicate the school year to which the
 data applies, consistent with the instructions above. The 2024–25 LCAP will be the first year in the next three-year cycle. Completing
 this column will be part of the Annual Update for that year.
- **Desired Outcome for 2023–24**: When completing the first year of the LCAP, enter the desired outcome for the relevant metric the LEA expects to achieve by the end of the 2023–24 LCAP year.

Timeline for completing the "Measuring and Reporting Results" part of the Goal.

Metric	Baseline	Year 1 Outcome	Year 2 Outcome	Year 3 Outcome	Desired Outcome for Year 3 (2023–24)
Enter information in this box when completing the LCAP for 2021–22 .	Enter information in this box when completing the LCAP for 2021–22 .	Enter information in this box when completing the LCAP for 2022–23 . Leave blank until then.	Enter information in this box when completing the LCAP for 2023–24 . Leave blank until then.	Enter information in this box when completing the LCAP for 2024–25 . Leave blank until then.	Enter information in this box when completing the LCAP for 2021–22 or when adding a new metric.

The metrics may be quantitative or qualitative; but at minimum, an LEA's LCAP must include goals that are measured using all of the applicable metrics for the related state priorities, in each LCAP year as applicable to the type of LEA. To the extent a state priority does not specify one or more metrics (e.g., implementation of state academic content and performance standards), the LEA must identify a metric to use within the LCAP. For these state priorities, LEAs are encouraged to use metrics based on or reported through the relevant self-reflection tool for local indicators within the Dashboard.

Actions: Enter the action number. Provide a short title for the action. This title will also appear in the action tables. Provide a description of the action. Enter the total amount of expenditures associated with this action. Budgeted expenditures from specific fund sources will be provided in the summary tables. Indicate whether the action contributes to meeting the increase or improved services requirement as described in the Increased or Improved Services section using a "Y" for Yes or an "N" for No. (**Note:** for each such action offered on an LEA-wide or schoolwide basis, the LEA will need to provide additional information in the Increased or Improved Summary Section to address the requirements in *California Code of Regulations*, Title 5 [5 *CCR*] Section 15496(b) in the Increased or Improved Services Section of the LCAP).

Actions for English Learners: School districts, COEs, and charter schools that have a numerically significant English learner student subgroup must include specific actions in the LCAP related to, at a minimum, the language acquisition programs, as defined in *EC* Section 306, provided to students and professional development activities specific to English learners.

Actions for Foster Youth: School districts, COEs, and charter schools that have a numerically significant Foster Youth student subgroup are encouraged to include specific actions in the LCAP designed to meet needs specific to Foster Youth students.

Goal Analysis:

Enter the LCAP Year.

Using actual annual measurable outcome data, including data from the Dashboard, analyze whether the planned actions were effective in achieving the goal. Respond to the prompts as instructed.

- Describe the overall implementation of the actions to achieve the articulated goal. Include a discussion of relevant challenges and successes experienced with the implementation process. This must include any instance where the LEA did not implement a planned action or implemented a planned action in a manner that differs substantively from how it was described in the adopted LCAP.
- Explain material differences between Budgeted Expenditures and Estimated Actual Expenditures and between the Planned
 Percentages of Improved Services and Estimated Actual Percentages of Improved Services, as applicable. Minor variances in
 expenditures or percentages do not need to be addressed, and a dollar-for-dollar accounting is not required.
- Describe the effectiveness of the specific actions to achieve the articulated goal as measured by the LEA. In some cases, not all actions in a goal will be intended to improve performance on all of the metrics associated with the goal. When responding to this prompt, LEAs may assess the effectiveness of a single action or group of actions within the goal in the context of performance on a single metric or group of specific metrics within the goal that are applicable to the action(s). Grouping actions with metrics will allow for more robust analysis of whether the strategy the LEA is using to impact a specified set of metrics is working and increase transparency for educational partners. LEAs are encouraged to use such an approach when goals include multiple actions and metrics that are not closely associated.
- Describe any changes made to this goal, expected outcomes, metrics, or actions to achieve this goal as a result of this analysis and analysis of the data provided in the Dashboard or other local data, as applicable.

Increased or Improved Services for Foster Youth, English Learners, and Low-Income Students

Purpose

A well-written Increased or Improved Services section provides educational partners with a comprehensive description, within a single dedicated section, of how an LEA plans to increase or improve services for its unduplicated students in grades TK–12 as compared to all students in grades TK–12, as applicable, and how LEA-wide or schoolwide actions identified for this purpose meet regulatory requirements. Descriptions provided should include sufficient detail yet be sufficiently succinct to promote a broader understanding of educational partners to facilitate their ability to provide input. An LEA's description in this section must align with the actions included in the Goals and Actions section as contributing.

Requirements and Instructions

Projected LCFF Supplemental and/or Concentration Grants: Specify the amount of LCFF supplemental and concentration grant funds the LEA estimates it will receive in the coming year based on the number and concentration of low income, foster youth, and English learner students.

Projected Additional LCFF Concentration Grant (15 percent): Specify the amount of additional LCFF concentration grant add-on funding, as described in *EC* Section 42238.02, that the LEA estimates it will receive in the coming year.

Projected Percentage to Increase or Improve Services for the Coming School Year: Specify the estimated percentage by which services for unduplicated pupils must be increased or improved as compared to the services provided to all students in the LCAP year as calculated pursuant to 5 CCR Section 15496(a)(7).

LCFF Carryover — **Percentage:** Specify the LCFF Carryover — Percentage identified in the LCFF Carryover Table. If a carryover percentage is not identified in the LCFF Carryover Table, specify a percentage of zero (0.00%).

LCFF Carryover — **Dollar:** Specify the LCFF Carryover — Dollar amount identified in the LCFF Carryover Table. If a carryover amount is not identified in the LCFF Carryover Table, specify an amount of zero (\$0).

Total Percentage to Increase or Improve Services for the Coming School Year: Add the Projected Percentage to Increase or Improve Services for the Coming School Year and the Proportional LCFF Required Carryover Percentage and specify the percentage. This is the LEAs percentage by which services for unduplicated pupils must be increased or improved as compared to the services provided to all students in the LCAP year, as calculated pursuant to 5 *CCR* Section 15496(a)(7).

Required Descriptions:

For each action being provided to an entire school, or across the entire school district or COE, an explanation of (1) how the needs of foster youth, English learners, and low-income students were considered first, and (2) how these actions are effective in meeting the goals for these students.

For each action included in the Goals and Actions section as contributing to the increased or improved services requirement for unduplicated pupils and provided on an LEA-wide or schoolwide basis, the LEA must include an explanation consistent with 5 *CCR* Section 15496(b). For any such actions continued into the 2021–24 LCAP from the 2017–2020 LCAP, the LEA must determine whether or not the action was effective as expected, and this determination must reflect evidence of outcome data or actual implementation to date.

Principally Directed and Effective: An LEA demonstrates how an action is principally directed towards and effective in meeting the LEA's goals for unduplicated students when the LEA explains how:

- It considers the needs, conditions, or circumstances of its unduplicated pupils;
- The action, or aspect(s) of the action (including, for example, its design, content, methods, or location), is based on these
 considerations; and
- The action is intended to help achieve an expected measurable outcome of the associated goal.

As such, the response provided in this section may rely on a needs assessment of unduplicated students.

Conclusory statements that a service will help achieve an expected outcome for the goal, without an explicit connection or further explanation as to how, are not sufficient. Further, simply stating that an LEA has a high enrollment percentage of a specific student group or groups does not meet the increase or improve services standard because enrolling students is not the same as serving students.

For example, if an LEA determines that low-income students have a significantly lower attendance rate than the attendance rate for all students, it might justify LEA-wide or schoolwide actions to address this area of need in the following way:

After assessing the needs, conditions, and circumstances of our low-income students, we learned that the attendance rate of our low-income students is 7 percent lower than the attendance rate for all students. (Needs, Conditions, Circumstances [Principally Directed])

In order to address this condition of our low-income students, we will develop and implement a new attendance program that is designed to address some of the major causes of absenteeism, including lack of reliable transportation and food, as well as a school climate that does not emphasize the importance of attendance. Goal N, Actions X, Y, and Z provide additional transportation and nutritional resources as well as a districtwide educational campaign on the benefits of high attendance rates. (Contributing Action[s])

These actions are being provided on an LEA-wide basis and we expect/hope that all students with less than a 100 percent attendance rate will benefit. However, because of the significantly lower attendance rate of low-income students, and because the actions meet needs most associated with the chronic stresses and experiences of a socio-economically disadvantaged status, we expect that the attendance rate for our low-income students will increase significantly more than the average attendance rate of all other students. (Measurable Outcomes [Effective In])

COEs and Charter Schools: Describe how actions included as contributing to meeting the increased or improved services requirement on an LEA-wide basis are principally directed to and effective in meeting its goals for unduplicated pupils in the state and any local priorities as described above. In the case of COEs and charter schools, schoolwide and LEA-wide are considered to be synonymous.

For School Districts Only:

Actions Provided on an LEA-Wide Basis:

Unduplicated Percentage > 55 percent: For school districts with an unduplicated pupil percentage of 55 percent or more, describe how these actions are principally directed to and effective in meeting its goals for unduplicated pupils in the state and any local priorities as described above.

Unduplicated Percentage < 55 percent: For school districts with an unduplicated pupil percentage of less than 55 percent, describe how these actions are principally directed to and effective in meeting its goals for unduplicated pupils in the state and any local priorities. Also describe how the actions **are the most effective use of the funds** to meet these goals for its unduplicated pupils. Provide the basis for this determination, including any alternatives considered, supporting research, experience, or educational theory.

Actions Provided on a Schoolwide Basis:

School Districts must identify in the description those actions being funded and provided on a schoolwide basis, and include the required description supporting the use of the funds on a schoolwide basis.

For schools with 40 percent or more enrollment of unduplicated pupils: Describe how these actions are principally directed to and effective in meeting its goals for its unduplicated pupils in the state and any local priorities.

For school districts expending funds on a schoolwide basis at a school with less than 40 percent enrollment of unduplicated pupils: Describe how these actions are principally directed to and how the actions are the most effective use of the funds to meet its goals for foster youth, English learners, and low-income students in the state and any local priorities.

A description of how services for foster youth, English learners, and low-income students are being increased or improved by the percentage required.

Consistent with the requirements of 5 *CCR* Section 15496, describe how services provided for unduplicated pupils are increased or improved by at least the percentage calculated as compared to the services provided for all students in the LCAP year. To improve services means to grow services in quality and to increase services means to grow services in quantity. Services are increased or improved by those actions in the LCAP that are included in the Goals and Actions section as contributing to the increased or improved services requirement, whether they are provided on an LEA-wide or schoolwide basis or provided on a limited basis to unduplicated students. A limited action is an action that only serves foster youth, English learners, and/or low-income students. This description must address how these action(s) are expected to result in the required proportional increase or improvement in services for unduplicated pupils as compared to the services the LEA provides to all students for the relevant LCAP year.

For any action contributing to meeting the increased or improved services requirement that is associated with a Planned Percentage of Improved Services in the Contributing Summary Table rather than an expenditure of LCFF funds, describe the methodology that was used to determine the contribution of the action towards the proportional percentage. See the instructions for determining the Planned Percentage of Improved Services for information on calculating the Percentage of Improved Services.

A description of the plan for how the additional concentration grant add-on funding identified above will be used to increase the number of staff providing direct services to students at schools that have a high concentration (above 55 percent) of foster youth, English learners, and low-income students, as applicable.

An LEA that receives the additional concentration grant add-on described in *EC* Section 42238.02 is required to demonstrate how it is using these funds to increase the number of staff who provide direct services to students at schools with an enrollment of unduplicated students that is greater than 55 percent as compared to the number of staff who provide direct services to students at schools with an enrollment of unduplicated students that is equal to or less than 55 percent. The staff who provide direct services to students must be certificated staff and/or classified staff employed by the LEA; classified staff includes custodial staff.

Provide the following descriptions, as applicable to the LEA:

An LEA that does not receive a concentration grant or the concentration grant add-on must indicate that a response to this prompt is not applicable.

Identify the goal and action numbers of the actions in the LCAP that the LEA is implementing to meet the requirement to increase the number of staff who provide direct services to students at schools with an enrollment of unduplicated students that is greater than 55 percent.

An LEA that does not have comparison schools from which to describe how it is using the concentration grant add-on funds, such as an LEA that only has schools with an enrollment of unduplicated students that is greater than 55 percent, must describe how it is using the funds to increase the number of credentialed staff, classified staff, or both, including custodial staff, who provide direct services to students at selected schools and the criteria used to determine which schools require additional staffing support.

In the event that an additional concentration grant add-on is not sufficient to increase staff providing direct services to students at a school with an enrollment of unduplicated students that is greater than 55 percent, the LEA must describe how it is using the funds to retain staff providing direct services to students at a school with an enrollment of unduplicated students that is greater than 55 percent.

Complete the table as follows:

- Provide the staff-to-student ratio of classified staff providing direct services to students with a concentration of unduplicated students that is 55 percent or less and the staff-to-student ratio of classified staff providing direct services to students at schools with a concentration of unduplicated students that is greater than 55 percent, as applicable to the LEA. The LEA may group its schools by grade span (Elementary, Middle/Junior High, and High Schools), as applicable to the LEA. The staff-to-student ratio must be based on the number of full time equivalent (FTE) staff and the number of enrolled students as counted on the first Wednesday in October of each year.
- Provide the staff-to-student ratio of certificated staff providing direct services to students at schools with a concentration of unduplicated students
 that is 55 percent or less and the staff-to-student ratio of certificated staff providing direct services to students at schools with a concentration of
 unduplicated students that is greater than 55 percent, as applicable to the LEA. The LEA may group its schools by grade span (Elementary,
 Middle/Junior High, and High Schools), as applicable to the LEA. The staff-to-student ratio must be based on the number of FTE staff and the
 number of enrolled students as counted on the first Wednesday in October of each year.

Action Tables

Complete the Data Entry Table for each action in the LCAP. The information entered into this table will automatically populate the other Action Tables. Information is only entered into the Data Entry Table, the Annual Update Table, the Contributing Actions Annual Update Table, and the LCFF Carryover Table. With the exception of the Data Entry Table, the word "input" has been added to column headers to aid in identifying the column(s) where information will be entered. Information is not entered on the remaining Action tables.

The following tables are required to be included as part of the LCAP adopted by the local governing board or governing body:

• Table 1: Total Planned Expenditures Table (for the coming LCAP Year)

- Table 2: Contributing Actions Table (for the coming LCAP Year)
- Table 3: Annual Update Table (for the current LCAP Year)
- Table 4: Contributing Actions Annual Update Table (for the current LCAP Year)
- Table 5: LCFF Carryover Table (for the current LCAP Year)

Note: The coming LCAP Year is the year that is being planned for, while the current LCAP year is the current year of implementation. For example, when developing the 2022–23 LCAP, 2022–23 will be the coming LCAP Year and 2021–22 will be the current LCAP Year.

Data Entry Table

The Data Entry Table may be included in the LCAP as adopted by the local governing board or governing body, but is not required to be included. In the Data Entry Table, input the following information for each action in the LCAP for that applicable LCAP year:

- LCAP Year: Identify the applicable LCAP Year.
- 1. Projected LCFF Base Grant: Provide the total amount of LCFF funding the LEA estimates it will receive for the coming school year, excluding the supplemental and concentration grants and the add-ons for the Targeted Instructional Improvement Grant Program and the Home to School Transportation Program, pursuant to 5 CCR Section 15496(a)(8).
 - See *EC* sections 2574 (for COEs) and 42238.02 (for school districts and charter schools), as applicable, for LCFF apportionment calculations.
- 2. Projected LCFF Supplemental and/or Concentration Grants: Provide the total amount of LCFF supplemental and concentration
 grants the LEA estimates it will receive on the basis of the number and concentration of unduplicated students for the coming school
 year.
- 3. Projected Percentage to Increase or Improve Services for the Coming School Year: This percentage will not be entered; it is calculated based on the Projected LCFF Base Grant and the Projected LCFF Supplemental and/or Concentration Grants, pursuant to 5 CCR Section 15496(a)(8). This is the percentage by which services for unduplicated pupils must be increased or improved as compared to the services provided to all students in the coming LCAP year.
- **LCFF Carryover Percentage:** Specify the LCFF Carryover Percentage identified in the LCFF Carryover Table from the prior LCAP year. If a carryover percentage is not identified in the LCFF Carryover Table, specify a percentage of zero (0.00%).
- Total Percentage to Increase or Improve Services for the Coming School Year: This percentage will not be entered; it is calculated based on the Projected Percentage to Increase or Improve Services for the Coming School Year and the LCFF Carryover —

Percentage. This is the percentage by which the LEA must increase or improve services for unduplicated pupils as compared to the services provided to all students in the coming LCAP year.

- Goal #: Enter the LCAP Goal number for the action.
- Action #: Enter the action's number as indicated in the LCAP Goal.
- Action Title: Provide a title of the action.
- **Student Group(s)**: Indicate the student group or groups who will be the primary beneficiary of the action by entering "All," or by entering a specific student group or groups.
- Contributing to Increased or Improved Services?: Type "Yes" if the action is included as contributing to meeting the increased or improved services; OR, type "No" if the action is **not** included as contributing to meeting the increased or improved services.
- If "Yes" is entered into the Contributing column, then complete the following columns:
 - Scope: The scope of an action may be LEA-wide (i.e., districtwide, countywide, or charterwide), schoolwide, or limited. An action that is LEA-wide in scope upgrades the entire educational program of the LEA. An action that is schoolwide in scope upgrades the entire educational program of a single school. An action that is limited in its scope is an action that serves only one or more unduplicated student groups.
 - Unduplicated Student Group(s): Regardless of scope, contributing actions serve one or more unduplicated student groups.
 Indicate one or more unduplicated student groups for whom services are being increased or improved as compared to what all students receive.
 - Location: Identify the location where the action will be provided. If the action is provided to all schools within the LEA, the LEA must indicate "All Schools." If the action is provided to specific schools within the LEA or specific grade spans only, the LEA must enter "Specific Schools" or "Specific Grade Spans." Identify the individual school or a subset of schools or grade spans (e.g., all high schools or grades transitional kindergarten through grade five), as appropriate.
- **Time Span**: Enter "ongoing" if the action will be implemented for an indeterminate period of time. Otherwise, indicate the span of time for which the action will be implemented. For example, an LEA might enter "1 Year," or "2 Years," or "6 Months."
- Total Personnel: Enter the total amount of personnel expenditures utilized to implement this action.
- **Total Non-Personnel**: This amount will be automatically calculated based on information provided in the Total Personnel column and the Total Funds column.

- **LCFF Funds**: Enter the total amount of LCFF funds utilized to implement this action, if any. LCFF funds include all funds that make up an LEA's total LCFF target (i.e., base grant, grade span adjustment, supplemental grant, concentration grant, Targeted Instructional Improvement Block Grant, and Home-To-School Transportation).
 - Note: For an action to contribute towards meeting the increased or improved services requirement it must include some
 measure of LCFF funding. The action may also include funding from other sources, however the extent to which an action
 contributes to meeting the increased or improved services requirement is based on the LCFF funding being used to implement
 the action.
- Other State Funds: Enter the total amount of Other State Funds utilized to implement this action, if any.
- Local Funds: Enter the total amount of Local Funds utilized to implement this action, if any.
- Federal Funds: Enter the total amount of Federal Funds utilized to implement this action, if any.
- Total Funds: This amount is automatically calculated based on amounts entered in the previous four columns.
- Planned Percentage of Improved Services: For any action identified as contributing, being provided on a Limited basis to unduplicated students, and that does not have funding associated with the action, enter the planned quality improvement anticipated for the action as a percentage rounded to the nearest hundredth (0.00%). A limited action is an action that only serves foster youth, English learners, and/or low-income students.
 - As noted in the instructions for the Increased or Improved Services section, when identifying a Planned Percentage of Improved Services, the LEA must describe the methodology that it used to determine the contribution of the action towards the proportional percentage. The percentage of improved services for an action corresponds to the amount of LCFF funding that the LEA estimates it would expend to implement the action if it were funded.
 - For example, an LEA determines that there is a need to analyze data to ensure that instructional aides and expanded learning providers know what targeted supports to provide to students who are foster youth. The LEA could implement this action by hiring additional staff to collect and analyze data and to coordinate supports for students, which the LEA estimates would cost \$165,000. Instead, the LEA chooses to utilize a portion of existing staff time to analyze data relating to students who are foster youth. This analysis will then be shared with site principals who will use the data to coordinate services provided by instructional assistants and expanded learning providers to target support to students. In this example, the LEA would divide the estimated cost of \$165,000 by the amount of LCFF Funding identified in the Data Entry Table and then convert the quotient to a percentage. This percentage is the Planned Percentage of Improved Service for the action.

Contributing Actions Table

As noted above, information will not be entered in the Contributing Actions Table; however, the 'Contributing to Increased or Improved Services?' column will need to be checked to ensure that only actions with a "Yes" are displaying. If actions with a "No" are displayed or if actions that are contributing are not displaying in the column, use the drop-down menu in the column header to filter only the "Yes" responses.

Annual Update Table

In the Annual Update Table, provide the following information for each action in the LCAP for the relevant LCAP year:

• Estimated Actual Expenditures: Enter the total estimated actual expenditures to implement this action, if any.

Contributing Actions Annual Update Table

In the Contributing Actions Annual Update Table, check the 'Contributing to Increased or Improved Services?' column to ensure that only actions with a "Yes" are displaying. If actions with a "No" are displayed or if actions that are contributing are not displaying in the column, use the drop-down menu in the column header to filter only the "Yes" responses. Provide the following information for each contributing action in the LCAP for the relevant LCAP year:

- 6. Estimated Actual LCFF Supplemental and/or Concentration Grants: Provide the total amount of LCFF supplemental and concentration grants the LEA estimates it will actually receive based on of the number and concentration of unduplicated students in the current school year.
- Estimated Actual Expenditures for Contributing Actions: Enter the total estimated actual expenditure of LCFF funds used to implement this action, if any.
- Estimated Actual Percentage of Improved Services: For any action identified as contributing, being provided on a Limited basis only to unduplicated students, and that does not have funding associated with the action, enter the total estimated actual quality improvement anticipated for the action as a percentage rounded to the nearest hundredth (0.00%).
 - Building on the example provided above for calculating the Planned Percentage of Improved Services, the LEA in the example implements the action. As part of the annual update process, the LEA reviews implementation and student outcome data and determines that the action was implemented with fidelity and that outcomes for foster youth students improved. The LEA reviews the original estimated cost for the action and determines that had it hired additional staff to collect and analyze data and to coordinate supports for students that estimated actual cost would have been \$169,500 due to a cost of living adjustment. The LEA would divide the estimated actual cost of \$169,500 by the amount of LCFF Funding identified in the Data Entry Table and then convert the quotient to a percentage. This percentage is the Estimated Actual Percentage of Improved Services for the action.

LCFF Carryover Table

• **9. Estimated Actual LCFF Base Grant**: Provide the total amount of LCFF funding the LEA estimates it will receive for the current school year, excluding the supplemental and concentration grants and the add-ons for the Targeted Instructional Improvement Grant Program and the Home to School Transportation Program, pursuant to 5 *CCR* Section 15496(a)(8).

• 10. Total Percentage to Increase or Improve Services for the Current School Year: This percentage will not be entered. The percentage is calculated based on the amounts of the Estimated Actual LCFF Base Grant (9) and the Estimated Actual LCFF Supplemental and/or Concentration Grants (6), pursuant to 5 CCR Section 15496(a)(8), plus the LCFF Carryover – Percentage from the prior year. This is the percentage by which services for unduplicated pupils must be increased or improved as compared to the services provided to all students in the current LCAP year.

Calculations in the Action Tables

To reduce the duplication of effort of LEAs, the Action Tables include functionality such as pre-population of fields and cells based on the information provided in the Data Entry Table, the Annual Update Summary Table, and the Contributing Actions Table. For transparency, the functionality and calculations used are provided below.

Contributing Actions Table

- 4. Total Planned Contributing Expenditures (LCFF Funds)
 - This amount is the total of the Planned Expenditures for Contributing Actions (LCFF Funds) column
- 5. Total Planned Percentage of Improved Services
 - o This percentage is the total of the Planned Percentage of Improved Services column
- Planned Percentage to Increase or Improve Services for the coming school year (4 divided by 1, plus 5)
 - This percentage is calculated by dividing the Total Planned Contributing Expenditures (4) by the Projected LCFF Base Grant (1), converting
 the quotient to a percentage, and adding it to the Total Planned Percentage of Improved Services (5).

Contributing Actions Annual Update Table

Pursuant to *EC* Section 42238.07(c)(2), if the Total Planned Contributing Expenditures (4) is less than the Estimated Actual LCFF Supplemental and Concentration Grants (6), the LEA is required to calculate the difference between the Total Planned Percentage of Improved Services (5) and the Total Estimated Actual Percentage of Improved Services (7). If the Total Planned Contributing Expenditures (4) is equal to or greater than the Estimated Actual LCFF Supplemental and Concentration Grants (6), the Difference Between Planned and Estimated Actual Percentage of Improved Services will display "Not Required."

- 6. Estimated Actual LCFF Supplemental and Concentration Grants
 - This is the total amount of LCFF supplemental and concentration grants the LEA estimates it will actually receive based on of the number and concentration of unduplicated students in the current school year.
- 4. Total Planned Contributing Expenditures (LCFF Funds)
 - o This amount is the total of the Last Year's Planned Expenditures for Contributing Actions (LCFF Funds)

- 7. Total Estimated Actual Expenditures for Contributing Actions
 - o This amount is the total of the Estimated Actual Expenditures for Contributing Actions (LCFF Funds)
- Difference Between Planned and Estimated Actual Expenditures for Contributing Actions (Subtract 7 from 4)
 - This amount is the Total Estimated Actual Expenditures for Contributing Actions (7) subtracted from the Total Planned Contributing Expenditures (4)
- 5. Total Planned Percentage of Improved Services (%)
 - o This amount is the total of the Planned Percentage of Improved Services column
- 8. Total Estimated Actual Percentage of Improved Services (%)
 - This amount is the total of the Estimated Actual Percentage of Improved Services column
- Difference Between Planned and Estimated Actual Percentage of Improved Services (Subtract 5 from 8)
 - This amount is the Total Planned Percentage of Improved Services (5) subtracted from the Total Estimated Actual Percentage of Improved Services (8)

LCFF Carryover Table

- 10. Total Percentage to Increase or Improve Services for the Current School Year (6 divided by 9 + Carryover %)
 - This percentage is the Estimated Actual LCFF Supplemental and/or Concentration Grants (6) divided by the Estimated Actual LCFF Base Grant (9) plus the LCFF Carryover Percentage from the prior year.
- 11. Estimated Actual Percentage of Increased or Improved Services (7 divided by 9, plus 8)
 - This percentage is the Total Estimated Actual Expenditures for Contributing Actions (7) divided by the LCFF Funding (9), then converting the quotient to a percentage and adding the Total Estimated Actual Percentage of Improved Services (8).
- 12. LCFF Carryover Dollar Amount LCFF Carryover (Subtract 11 from 10 and multiply by 9)
 - If the Estimated Actual Percentage of Increased or Improved Services (11) is less than the Estimated Actual Percentage to Increase or Improve Services (10), the LEA is required to carry over LCFF funds.

The amount of LCFF funds is calculated by subtracting the Estimated Actual Percentage to Increase or Improve Services (11) from the Estimated Actual Percentage of Increased or Improved Services (10) and then multiplying by the Estimated Actual LCFF Base Grant (9). This amount is the amount of LCFF funds that is required to be carried over to the coming year.

- 13. LCFF Carryover Percentage (12 divided by 9)
 - This percentage is the unmet portion of the Percentage to Increase or Improve Services that the LEA must carry over into the coming LCAP year. The percentage is calculated by dividing the LCFF Carryover (12) by the LCFF Funding (9).

California Department of Education January 2022